

Analytics . Polls . Modelling

Constituency Report Which MP is Safe? 25th July 20222



Methodology & Approach

Methodology and Approach:

Analysis of the report is based on "Likely Voters" Model. Voters who indicated they will not vote were excluded from the overall analysis for the primaries and general elections head-to-head.



Comparative analysis for the April 2022 poll was adjusted to reflect "Likely Voters" only.

^{ss} Sample Size: 5,490

Confidence Interval: 99%

Margin of Error: MoE of ±1.737%

Population of voters in the 75 constituencies: 4,877,028 **Sampling Method:**

- 75 constituencies were selected randomly using simulation model.
- Out of the 75 constituencies randomly selected, 41 were won by the NPP and 34 were won by the NDC in the 2020 general elections.

Sampling Frame

- The 2020 Electoral Commissions voters' register was used as a sampling frame for the purpose of allocating sample size to each constituency.
- Allocation of sample to each constituency on basis of registered voters in the constituencies relative to the 75 constituencies selected.
- For each constituency selected, the location for the interview was also selected randomly from three Electoral Areas of the constituency.
- The margin of error for zeroing reports to constituency level will have significantly larger margin of error.
- The results of each constituency poll presented may represent a statistical noise, and therefore further survey with higher sample size relative to the voters' population in the constituency will be necessary to confirm the findings from this national poll as it relates to the constituency.

Fieldwork:

• Interviews were carried out between 1st July – 15th July 2022.

Demographic analysis: Demographic analysis of the poll will have higher margin or error.





NPP Seats at Risk (Internal)



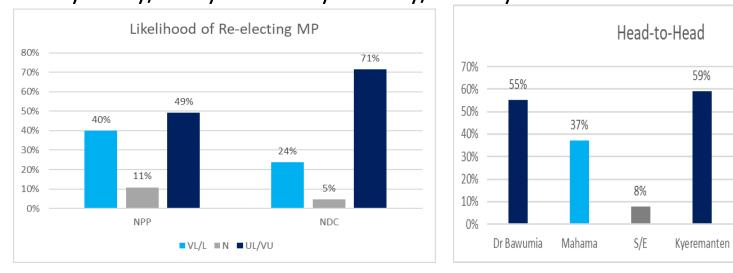
Bosomtwe

ANALYSIS AND COMMENTARY





Right Direction: 20%. Wrong Direction 74%. No opinion 6% Presidential Approval: Approve-14%, Disapprove-85%, No opinion-1% □ Party Affiliation: NPP, 67%. NDC, 26%. FV, 4%, Other, 4%. □ Very Likely/Likely 34%. Very unlikely/unlikely 58%. Neutral 8%



2020 RESULT 84.80% Margin : 69.60%

Conclusion: In an overwhelmingly NPP constituency, the Hon. Minister of Education is underwater with only 34% of voters likely to vote for him. Close to 60% of NPP voters are unlikely to vote for him. Would he become a casualty in the NPP primaries? If he wins, he will win re-election.

59%

36%

Mahama

5%

S/E



Manhyia South

ANALYSIS AND COMMENTARY

Right Direction: 22%. Wrong Direction 67%. No opinion 12%

- Presidential Approval: Approve-33%, Disapprove- 57%, No opinion-10%
- Party Affiliation: NPP, 45%. NDC, 15%. Other, 34%.
- Cery Likely/Likely 21%. Very unlikely/unlikely 71%. Neutral 8%

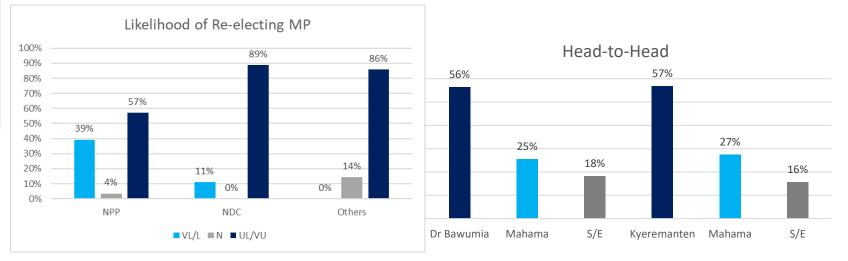


MATTHEW OPOKU

PREMPEH NPP



2020 RESULT 84.72% Margin : 69.44%



Conclusion: The incumbent and Minister of Energy is on the rope as 71% voters are unlikely to vote for him. There is a cross party opposition to his re-election bid as NPP, NDC and Other voters prepare to hang him. The MP is in real danger and could struggle to win his primaries as 57% of NPP voters are unlikely to vote for him. Though NPP presidential candidates are winning against John Mahama, the Minister is unbale to benefit from their performance. He appears to be the problem in the constituency.





ANALYSIS AND COMMENTARY



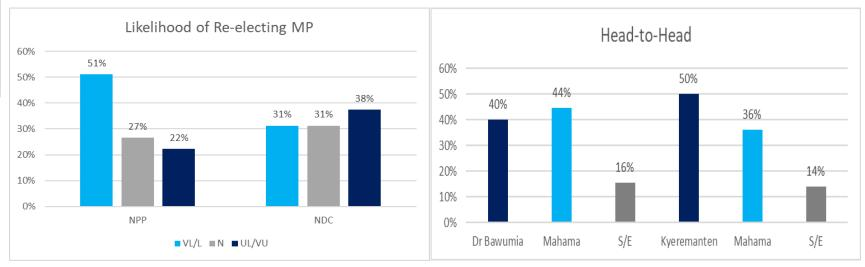
JOHN AMPONTUAH KUMAH NPP





Right Direction: 3%. Wrong Direction 95%. No opinion 2%
 Presidential Approval: Approve-14%, Disapprove- 86%, No opinion-0%
 Party Affiliation: NPP, 63%. NDC, 22%. Other, 15%.

Cery Likely/Likely 34%. Very unlikely/unlikely 26%. Neutral 40%



2020 RESULT 82.83% Margin : 65.66% **Conclusion:** The Hon Minister is in serious trouble with only 34% of voters likely to vote for him. A little over half of NPP voters are likely to vote for him. The MP could have a though primaries but we expect him to win the seat if he wins the primaries.



Asante Akim South

Party Affiliation: NPP, 43%. NDC, 31%. Others 26%.

□ Right Direction: 16%. Wrong Direction 82% . No opinion 1%

Very Likely/Likely 24%. Very unlikely/unlikely 57%. Neutral 19%

FV

Presidential Approval: Approve-22%, Disapprove-74%, No opinion-4%

ANALYSIS AND COMMENTARY

NDC

■VL/L ■N ■UL/VU

KWAKU ASANTE-BOATENG ASANTE AKIM SOUTH Constituency Ashanti Region



NPP

10%

0%

NPP

Likelihood of Re-electing MP Head-to-Head 67% 60% 70% 51% 48% 56% 57% 60% 50% 50% 38% 35% 40% 40% 33% 26% 30% 30% 17% 20%

20%

10%

0%

12%

S/E

Mahama

Kyeremanten

2020 RESULT 60.56% Margin : 21.12%

Conclusion: The incumbent MP is in serious trouble within NPP and among general voters in a constituency the opposition is competitive, and the polls shows John Mahama with a decent lead. If the MP should win the primaries, he could face a serious threat in the constituency.

Dr Bawumia

Mahama

S/E



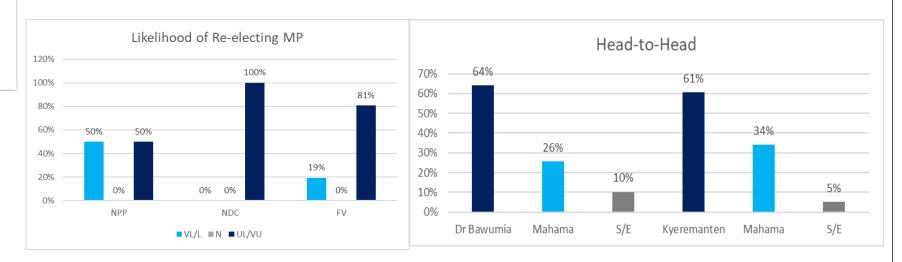
Kumawu

ANALYSIS AND COMMENTARY



NPP

Right Direction: 14%. Wrong Direction 86%. No opinion 0% Presidential Approval: Approve-43%, Disapprove- 57%. □ Party Affiliation: NPP, 19%. NDC, 5%. FV, 74%, Other, 2%. Very Likely/Likely 26%. Very unlikely/unlikely 74%.



51.11% Margin : 11.15%

Conclusion: A safe seat for the NPP but the MP is struggling as 74% of voters do not intend to vote for him. Half of NPP voters are unlikely to vote for him and 81% of floating voters. In the constituency, Dr. Bawumia and Alan are leading against JM, this appear to be a rejection of the incumbent.



Manso Adubia

ANALYSIS AND COMMENTARY



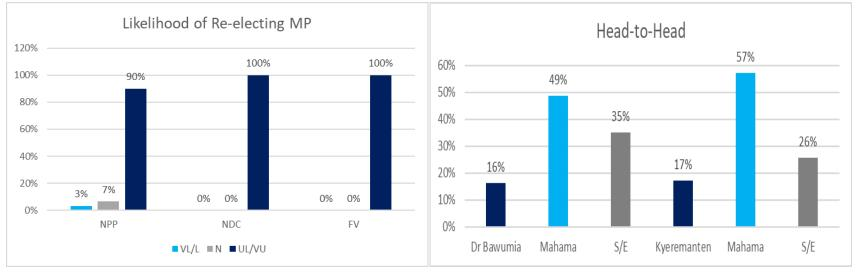


NPP



Right Direction: 0%. Wrong Direction 94% . No opinion 6% Presidential Approval: Approve-32%, Disapprove- 61%, No opinion-7% **D** Party Affiliation: NPP, 63%. NDC, 2%. FV, 35%.

Very Likely/Likely 4%. Very unlikely/unlikely 92%. Neutral 4%



2020 RESULT 38.75% Margin : 1.1%

Conclusion: The incumbent appear to have very little chance to survive the primaries or the general elections. NPP, NDC and Floating voters are united in seeing his back as only 4% intend to vote for him. Mahama leads in the constituency.



Asokwa

ANALYSIS AND COMMENTARY



PATRICIA APPIAGYE

NPP

A SOKWA Constituency Ashanti Region

SA BRA

2020 RESULT

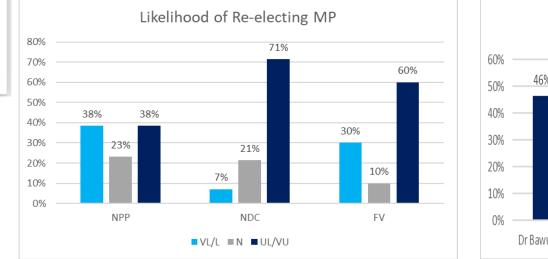
64.88%

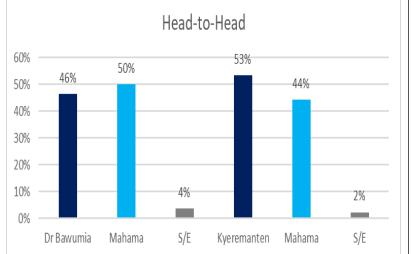
Margin :

45.99%

Right Direction: 20%. Wrong Direction 80%. No opinion 0%
 Presidential Approval: Approve-18%, Disapprove- 81%, No opinion-2%
 Party Affiliation: NPP, 52%. NDC, 28%. FV, 20%

Very Likely/Likely 28%. Very unlikely/unlikely 52%. Neutral 20%





Conclusion: The MP is reported not to seek re-election, but if she changes her mind, she is unlikely to win the primaries but if she does, she could lose the general election.



INCUMBENT MP

Asene Akros Manso

ANALYSIS AND COMMENTARY





GEORGE KWAME

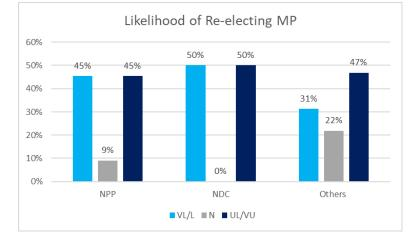
ABOAGYE NPP

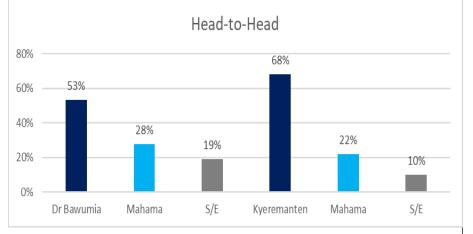
Constituency

Eastern Region

□ Right Direction: 6%. Wrong Direction 61% . No opinion 33% Presidential Approval: Approve-28%, Disapprove-58%, No opinion-14% Party Affiliation: NPP,45%. NDC, 29%, Other,26%.

Very Likely/Likely 46%. Very unlikely/unlikely 49%. Neutral 5%





2020 RESULT 57.24% Margin : 28.23%

Conclusion: Nearly half of voters are unlikely to vote for the MP and his base is equally divided. He could face serious primaries challenges but if he wins the primaries, he can retain the seat.



Kwadaso

ANALYSIS AND COMMENTARY



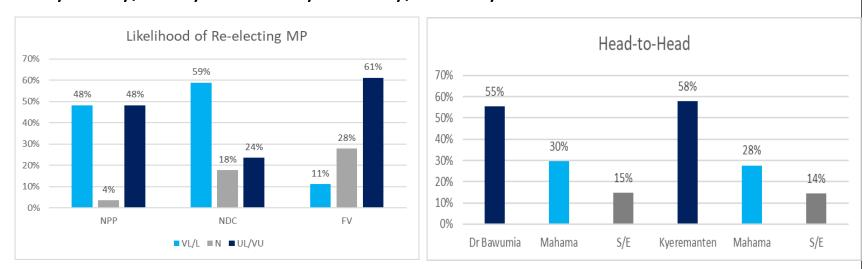
KINGSLEY NYARKO

NPP

Ashanti Region

2020 RESULT 87.51% Margin : 75.52%

□ Right Direction: 32%. Wrong Direction 51%. No opinion 17% Presidential Approval: Approve-17%, Disapprove-71%, No opinion-12% □ Party Affiliation: NPP, 54%. NDC, 16%. FV, 17%, Others, 13%. Very Likely/Likely 40%. Very unlikely/unlikely 47%. Neutral 13%



Conclusion: Close to half of voters are unlikely to vote for the MP including 48% of NPP affiliates and 61% of floating voters. The incumbent's largest support comes from the NDC voters. The MP could face serious challenge in his bid to seek re-election in 2024.



Atwima Kwanwoma-

ANALYSIS AND COMMENTARY



KOFI AMANKWA-MANU NPP

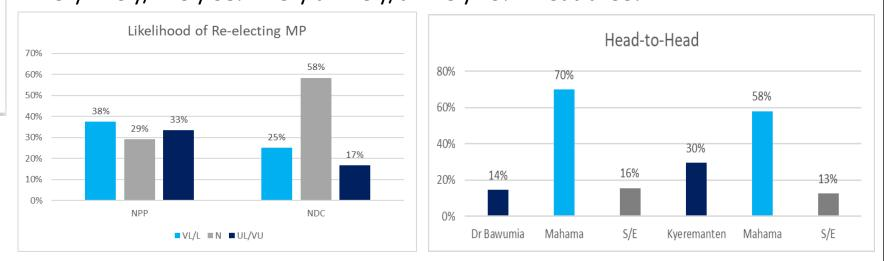
ATWIMA KWANWOMA Constituency Ashanti Region



2020 RESULI

83.78%

Margin : 68% Right Direction: 16%. Wrong Direction 71%. No opinion 13%
 Presidential Approval: Approve-50%, Disapprove- 35%, No opinion-15%
 Party Affiliation: NPP, 45%. NDC, 23%. FV, 8%, Other, 21%.
 Very Likely/Likely 38%. Very unlikely/unlikely 29%. Neutral 33%



Conclusion: The incumbent is in trouble as voters aren't sure about his re-election bid. JM is performing better than expected in the government strong hold, if this turns out to be the case on election night, the outcome of this race would be unpredictable. The MP is vulnerable in the primaries.



NPP Seats at Risk (General Elections)



Ablekuma North

ANALYSIS AND COMMENTARY



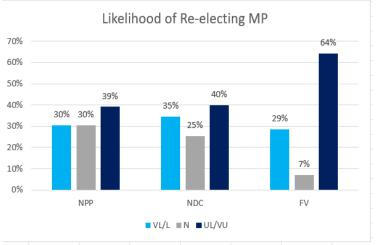
SHEILA PENELOPE BARTELS NPP

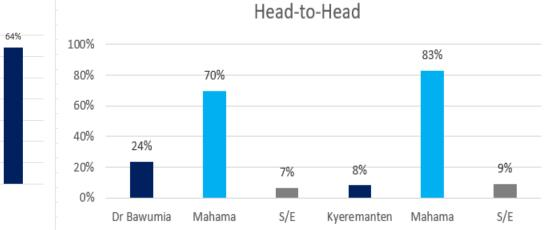
ABLEKUMA NORTH Constituency Greater Accra Region



2020 RESULT

64.2% Margin : 29.24% Right Direction: 4%. Wrong Direction 92%. No opinion 4%
 Presidential Approval: Approve-11%, Disapprove-88%, No opinion-1%
 Party Affiliation: NPP, 35%. NDC, 41%. FV, 11%, Other, 13%.
 Very Likely/Likely 29%. Very unlikely/unlikely 47%. Neutral 24%





Conclusion: The MP is in trouble as nearly half of the voters are unlikely to vote for her. Her re-lection bid will be difficult if JM wins the constituency as he currently leads both NPP frontrunners 70% to 24% and 83% to 7%. Voters across all party lines appose to her re-election. A swing of 15% is needed to flip the seat. If Mahama wins the constituency, the seat goes.



Ablekuma West

ANALYSIS AND COMMENTARY



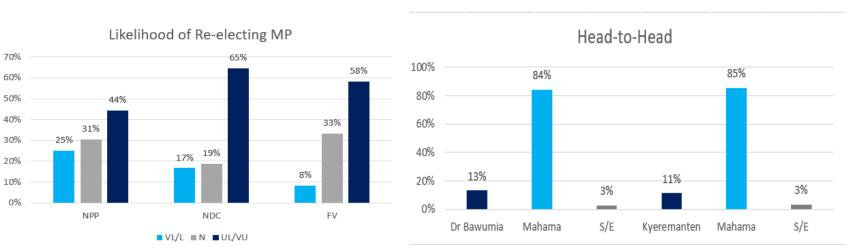
URSULA GIFTY OWUSU-EKUFUL NPP Right Direction: 9%. Wrong Direction 73%. No opinion 18%
 Presidential Approval: Approve-9%, Disapprove-78%, No opinion-14%
 Party Affiliation: NPP, 31%. NDC, 41%. FV, 10%, Others, 18%.
 Very Likely/Likely 17%. Very unlikely/unlikely 57%. Neutral 26%





2020 RESULT 54.27%

Margin : 9.63%



Conclusion: The Hon Minister for is also in trouble as more than half of the voters are unlikely to vote for her. Majority of NPP voters are unlikely to vote for her (44%). John Mahama currently leads in the constituency, and if JM carried the constituency, we expect the Minister to lose her seat. A swing of less than 5% is required to flip the seat and if the polls are to be correct, we don't see her surviving the onslaught in 2024.



Ayawaso Central

ANALYSIS AND COMMENTARY

HENRY QUARTEY NPP

AYAWASO CENTRAL Constituency Greater Accra Region

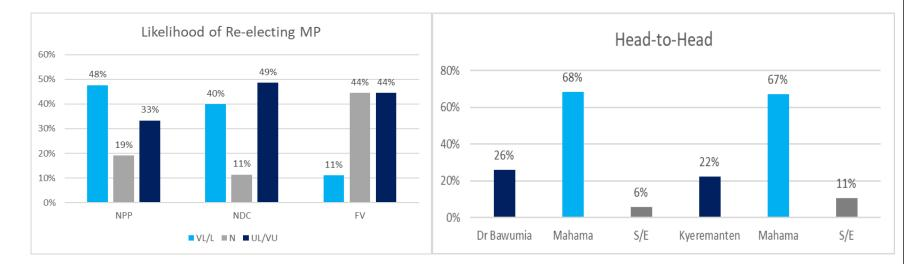


2020 RESULT 52.89% Margin : 7.44% Right Direction: 3%. Wrong Direction 87%. No opinion 10%

□ Presidential Approval: Approve-16%, Disapprove- 84%, No opinion-0%

□ Party Affiliation: NPP, 48%. NDC, 40%. FV, 10%, Other, 2%.

□ Very Likely/Likely 40%. Very unlikely/unlikely 42%. Neutral 18%



Conclusion: The GA Regional Minster is fighting for his survival as voters are split in the middle about his future. With a swing of only 4% required and Mahama leading in the constituency, though NPP respondents outnumber NDC, he is not winning his base convincingly and has to rely of NDC voters to be safe. If NDC rally behind a candidate of their own, it could be a very difficult election for him. It is unlikely he will survive.



Effutu

ANALYSIS AND COMMENTARY

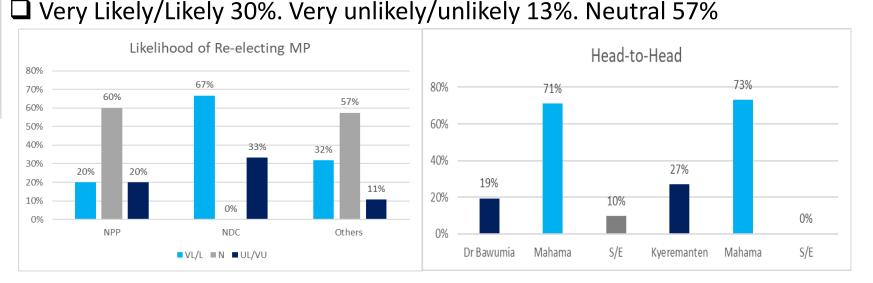


ALEXANDER AFENYO-MARKIN NPP

EFFUTU Constituency Central Region



Right Direction: 24%. Wrong Direction 65%. No opinion 11%
 Presidential Approval: Approve-19%, Disapprove- 67%, No opinion-14%
 Party Affiliation: NPP, 8%. NDC, 5%. FV, 2%, Other, 75%.



2020 RESULT 63.96% Margin : 28.11% **Conclusion:** The deputy majority leader appears to be in trouble as voters who deserted both NPP and NDC to form new block sit on the fence on his reelection bid. John Mahama leads in the constituency and if he should carry the constituency, the deputy majority leader could be heading out of parliament.



Nsawam Adoagyiri

ANALYSIS AND COMMENTARY



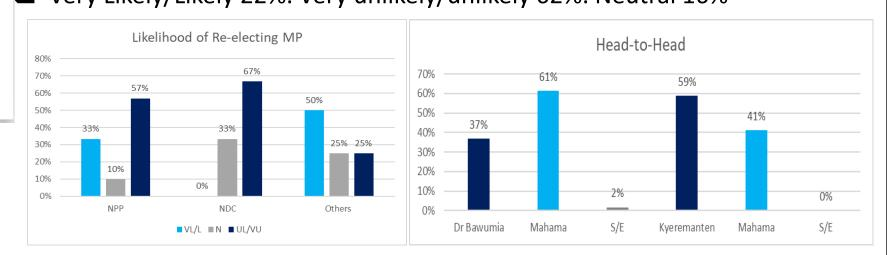


NSAWAM/ADOAGYIRI

Constituency

Eastern Region

Right Direction: 31%. Wrong Direction 60% . No opinion 9%
 Presidential Approval: Approve-37%, Disapprove- 61%, No opinion-2%
 Party Affiliation: NPP,66%. NDC, 8%. FV, 0%, Other,26%.
 Very Likely/Likely 22%. Very unlikely/unlikely 62%. Neutral 16%



Conclusion: The incumbent MP and Majority Chief Whip is on the rope as both NPP and NDC voters' gang against him with 62% indicating they are unlikely to vote for him including 57% of NPP affiliate voters. His woes could deepen if Dr. Bawumia is the candidate as John Mahama lead him with 61% of the votes. If he survives the primaries, his re-election bid will be very dicey and could lose his seat.



2020 RESULT 52.47% Margin : 4.94%



Amasaman

ANALYSIS AND COMMENTARY



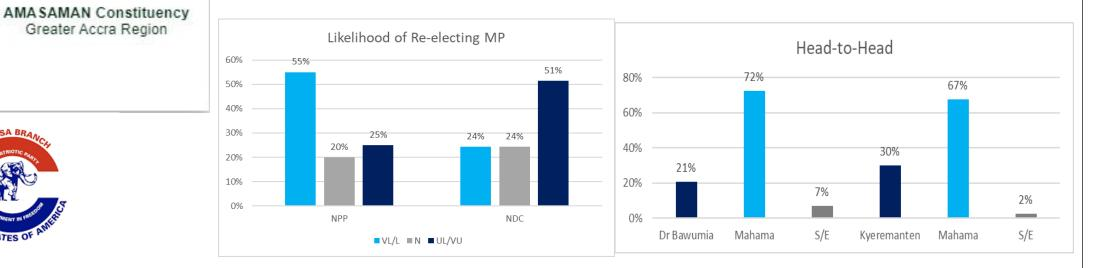
AKWASI OWUSU AFRIFA-

MENSA

NPP

Greater Accra Region

□ Right Direction: 22%. Wrong Direction 61% . No opinion 17% Presidential Approval: Approve-35%, Disapprove-63%, No opinion-2% Party Affiliation: NPP, 22%. NDC, 40%. Other, 38%. Very Likely/Likely 21%. Very unlikely/unlikely 58%. Neutral 21%



2020 RESULT 51.14% Margin :

2.77%

Conclusion: The incumbent MP is in serious trouble with more than half of the voters unlikely to vote for him and John Mahama is in the lead in the polls. Baring any inter issues in the opposition, this seat will likely be lost to a better opposition candidate.



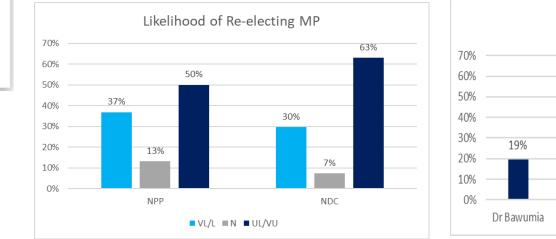
Tema Central

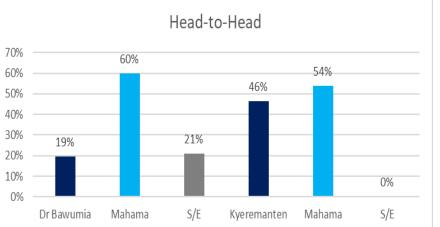
ANALYSIS AND COMMENTARY

□ Right Direction: 1%. Wrong Direction 72% . No opinion 26%

- Presidential Approval: Approve-8%, Disapprove-92%.
- □ Party Affiliation: NPP, 57%. NDC, 40%. FV, 3%.

□ Very Likely/Likely 34%. Very unlikely/unlikely 55%. Neutral 10%









NPP

TEMA CENTRAL Constituency Greater Accra Region

2020 RESULT 65.04% Margin : 30.08%

Conclusion: The incumbent is in trouble within the constituency and in his base. With majority of voters being NPP and JM leading both Bawumia and Alan, he is unlikely to survive, unless NDC presents a weaker candidate. The incumbent stands a better chance if Alan is the candidate. He is vulnerable in the primaries and general elections.



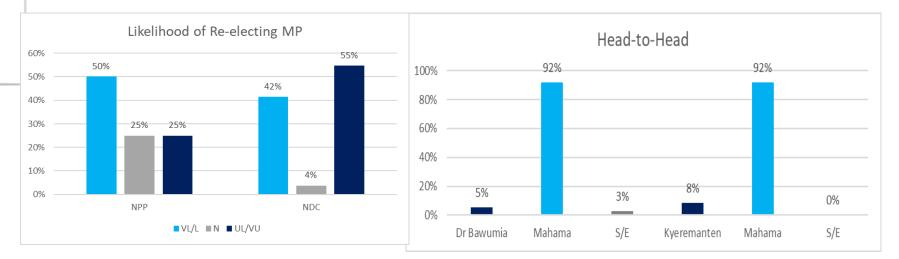
ANALYSIS AND COMMENTARY



INCUMBENT MP

HID STATES OF ANTIN

2020 RESULT 55.26% Margin : 10.52% Right Direction: 0%. Wrong Direction 99%. No opinion 1%
 Presidential Approval: Approve-8%, Disapprove-92%.
 Party Affiliation: NPP,5%. NDC, 72%. FV, 0%, Other,18%.
 Very Likely/Likely 38%. Very unlikely/unlikely 55%. Neutral 7%



Conclusion: The incumbent and Minister of Railways Development has slipped into danger zone as a quarter of his base abandons him. His current support is propelled by NDC voters. The race could be tighter and if the NDC unites, the incumbent will lose the seat.



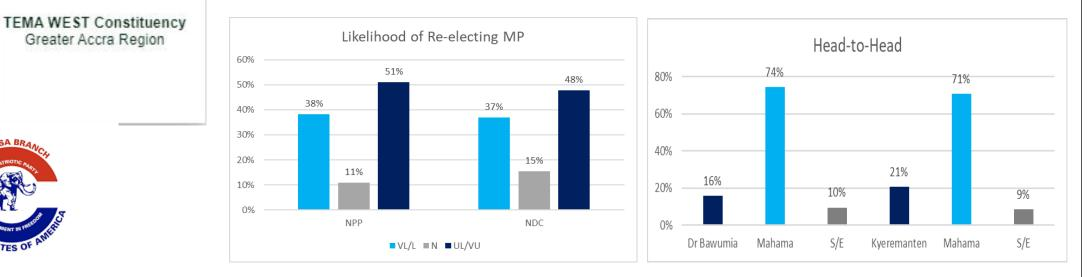
INCUMBENT MP

Tema West

ANALYSIS AND COMMENTARY

□ Right Direction: 5%. Wrong Direction 73% . No opinion 23%

- □ Presidential Approval: Approve-8%, Disapprove-91%, No opinion-1%
- Party Affiliation: NPP, 44%. NDC, 52%. FV, 4%.
- Ury Likely/Likely 36%. Very unlikely/unlikely 51%. Neutral 13%



2020 RESULT 50.66% Margin : 2.75%

CARLOS KINGSLEY

AHENKORAH

Conclusion: The Incumbent is facing serious threat to his re-election bids both NPP and NDC voters unite to unseat him. As JM leads, the MP's chances of survival is slim with a swing of less than 1.5%, the MP could be on his way out if he wins the primaries.



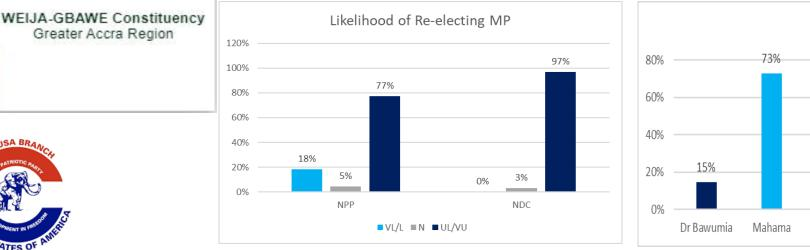
Weija Gbawe

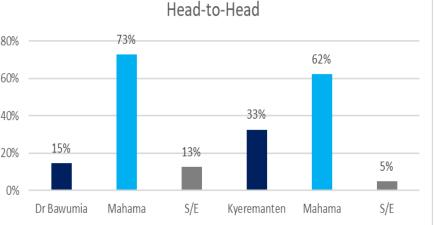
ANALYSIS AND COMMENTARY

Right Direction: 5%. Wrong Direction 90% . No opinion 5%

Presidential Approval: Approve-11%, Disapprove-86%, No opinion-3%

- Party Affiliation: NPP, 62%. NDC, 32%. Other, 6%.
- Very Likely/Likely 13%. Very unlikely/unlikely 83%. Neutral 4%





2020 RESULT
58.08%
Margin :
18.16%

TINA GIFTY NAA AYELEY

MENSAH NPP

Conclusion: The MP is in serious trouble as she is being rejected by both NPP and general voters overwhelmingly. 83% of voters are unlikely to vote for her in a constituency that is 62% NPP and JM is leading, if she wins the primaries, she is unlikely to win the seat.



Asunafu North

ANALYSIS AND COMMENTARY

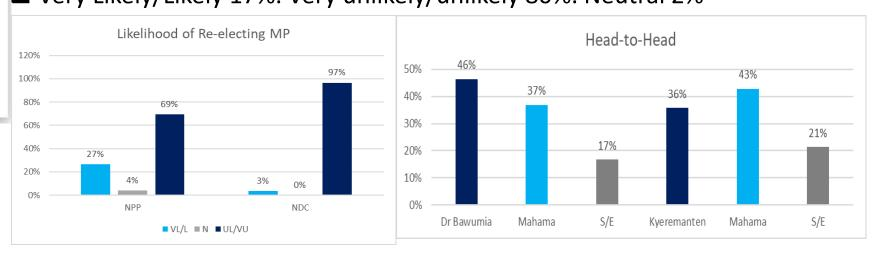


EVANS BOBIE OPOKU NPP

ASUNAFO NORTH Constituency Ahafo Region



2020 RESULT 52.21% Margin : 5.03% Right Direction: 25%. Wrong Direction 66%. No opinion 9%
 Presidential Approval: Approve-16%, Disapprove- 80%, No opinion-4%
 Party Affiliation: NPP,57%. NDC, 34%. FV, 7%, Other, 2%.
 Very Likely/Likely 17%. Very unlikely/unlikely 80%. Neutral 2%



Conclusion: The MP is in serious trouble with cross party opposition to his reelection bid. Nearly 70% of his base are unlikely to vote for him, making him a vulnerable candidate in the primaries. If he wins the primaries and the presidential race is competitive for Mahama, the seat could be lost.



Okaikwei South

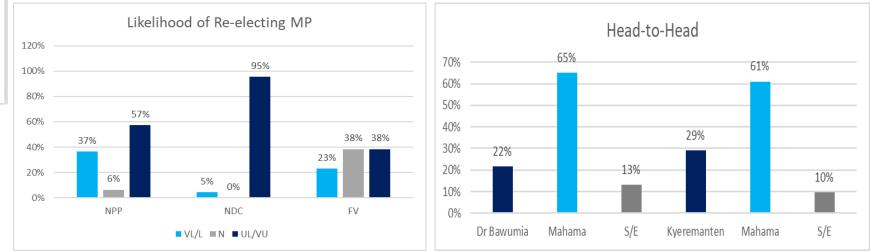
ANALYSIS AND COMMENTARY

Right Direction: 9%. Wrong Direction 84% . No opinion 7%

Presidential Approval: Approve-11%, Disapprove-82%, No opinion-7%

Party Affiliation: NPP, 58%. NDC, 20%. FV, 12%, Other 10%.

Very Likely/Likely 26%. Very unlikely/unlikely 63%. Neutral 12%



Conclusion: The incumbent could be on the verge of losing her seat as both NPP and NDC voters unite to get rid of her. She has serious issues within her party which represents 58% of the voters of which 57% are unlikely to vote for her. She is vulnerable in the primaries. If she wins the primaries, she is likely to lose the general elections if Mahama wins the constituency.



DAKOA NEWMAN NPP

OKAIKWEI SOUTH Constituency Greater Accra Region



2020 RESULT 60.82% Margin : 21.64%

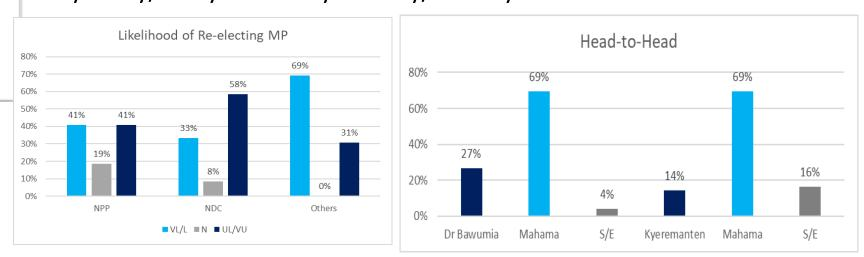


Gomoa Central

ANALYSIS AND COMMENTARY



I Right Direction: 13%. Wrong Direction 87%. No opinion 0%
I Presidential Approval: Approve-16%, Disapprove- 84%
I Party Affiliation: NPP, 55%. NDC, 24%. FV, 21%.
I Very Likely/Likely 31%. Very unlikely/unlikely 55%. Neutral 14%



2020 RESULT 56.81% Margin : 16.49%

NAANA EYIAH

NPP

GOMOA CENTRAL Constituency Central Region

Conclusion: The incumbent is in danger of losing her seat if she wins the primaries as well over half of voters are unlikely to vote for her. Within her base, voters are split, suggesting she could face serious challenges in her primaries. John Mahama has significant lead in the constituency, and if he wins the constituency, the MP is likely to lose.



New Juabeng North

ANALYSIS AND COMMENTARY



INCUMBENT MP

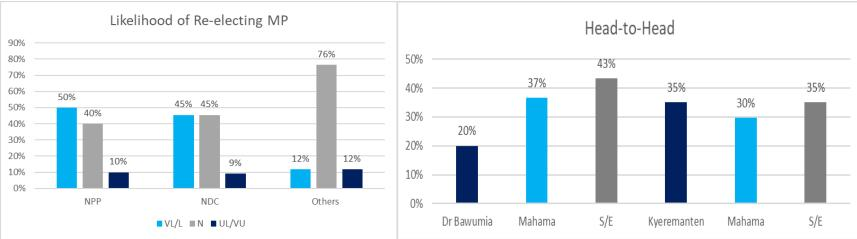
NEW JUABEN NORTH Constituency Eastern Region

NPP



2020 RESULT 64.89% Margin : 37.99%

Right Direction: 6%. Wrong Direction 94%. No opinion 0%. Presidential Approval: Approve-9%, Disapprove-91% Party Affiliation: NPP,22%. NDC, 24%. FV, 2%, Other,52%. Very Likely/Likely 30%. Very unlikely/unlikely 9%. Neutral 62%



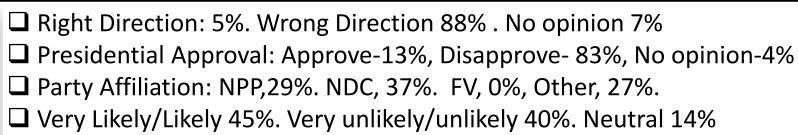
Conclusion: Voters are not sure about the prospects of their MP and 62% of them are neutral about voting for him. The situation could leave the seat very open and could affect his primary chances. The presidential head-to-head is also not settled, and voters prefer someone else in huge margin, a recipe for low turnout.



Techiman South

ANALYSIS AND COMMENTARY



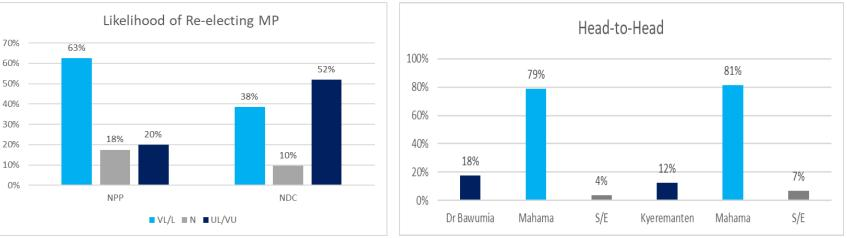


TECHIMAN SOUTH Constituency Bono East Region

MARTIN ADJEI-MENSAH

KOR SAH





2020 RESULT 50.24%

Margin : 0.48%

Conclusion: Close to 50% of voters supports the incumbent with over 60% of his base and 38% of NDC supporting him. If he fails to attract the size of support in the NDC and they abandon him for their own, he could be in serious trouble as Mahama has a commanding lead in the constituency. He needs cross party support to survive.



Abura Asebu Kwamankese

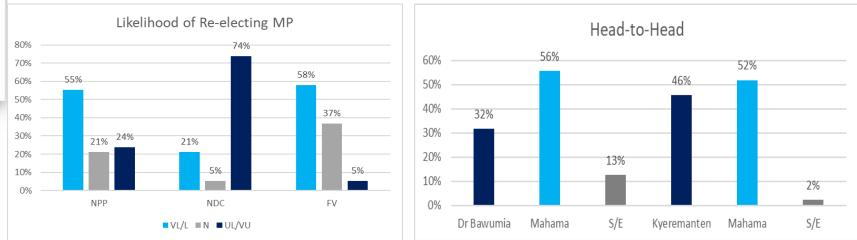
ANALYSIS AND COMMENTARY





2020 RESULT 49.19% Margin : 0.35% Right Direction: 7%. Wrong Direction 82%. No opinion 11%
 Presidential Approval: Approve-19%, Disapprove- 80%, No opinion-1%
 Party Affiliation: NPP, 46%. NDC, 46%. Other,6%.

Very Likely/Likely 37%. Very unlikely/unlikely 49%. Neutral 14%



Conclusion: Almost half of the voters are unlikely to vote for the incumbent. However, he is supported by significant proportion of floating voters. If the MP survives the primaries, the context will be too close to call unless Mahama wins the constituency with a significant margin, then we expect the NDC to have a better chance of winning the seat.



Berekum West

ANALYSIS AND COMMENTARY

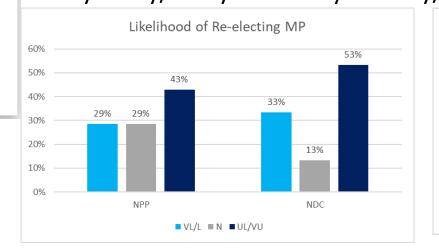


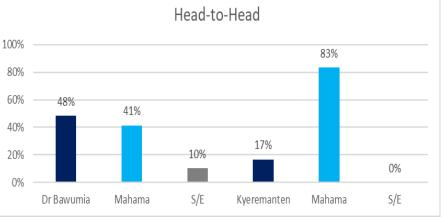
KWAKU AGYENIM-BOATENG NPP BEREKUM WEST Constituency

Bono Region

ET TO STATES OF ANUT

Right Direction: 65%. Wrong Direction 35%. No opinion 0%
 Presidential Approval: Approve-22%, Disapprove-78%, No opinion-0%
 Party Affiliation: NPP,24%. NDC, 52%. FV, 21%, Other, 0%.
 Very Likely/Likely 30%. Very unlikely/unlikely 53%. Neutral 17%





2020 RESULT 46.98% Margin : 3.97% **Conclusion:** The incumbent is in real danger as majority of voters from the NPP and NDC are unlikely to vote for him. He is vulnerable in the primaries and the general election. If Alan is the candidate, his woes will deepen and likely to lose the seat.



NDC Seats At Risk (Internal)



Ayawaso North

ANALYSIS AND COMMENTARY

YUSSIF Jajah Issaka NDC

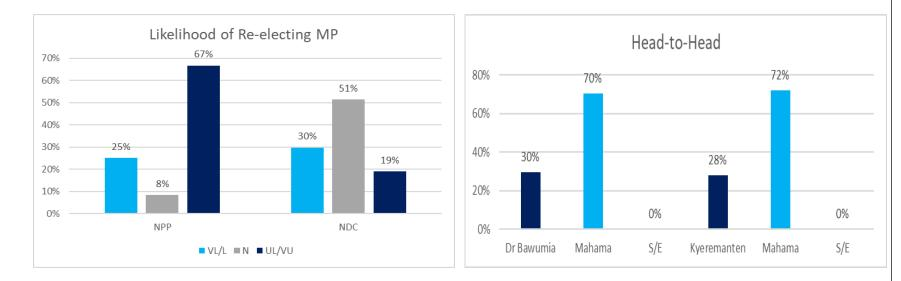
AYAWASO NORTH Constituency Greater Accra Region



2020 RESULT 62.66% Margin : 25.32% Party Affiliation: NPP, 20%. NDC, 62%. Other, 18%.
 Very Likely/Likely 28%. Very unlikely/unlikely 31%. Neutral 41%

Presidential Approval: Approve-37%, Disapprove-56%, No opinion-7%

□ Right Direction: 26%. Wrong Direction 74%. No opinion 0%



Conclusion: The incumbent MP appears to be at crossroads and as voters are split about voting to retain him. His base is not sure as 51% are neutral at this stage. It is very likely he will win re-election if he wins his primaries as JM is shown to lead in the constituency with significant margin and the MP has a substantial margin in the previous election. It is unlikely he will lose the seat even though he has internal problems.



Okaikwei North

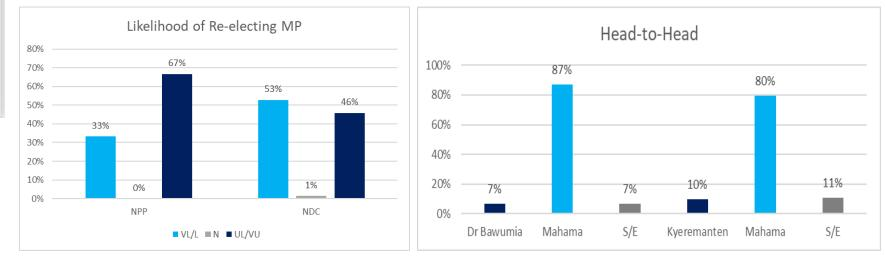
ANALYSIS AND COMMENTARY

□ Right Direction: 2%. Wrong Direction 95% . No opinion 3%

□ Presidential Approval: Approve-7%, Disapprove-77%, No opinion-16%

□ Party Affiliation: NPP, 13%. NDC, 78%. Other, 9%.

□ Very Likely/Likely 49%. Very unlikely/unlikely 47%. Neutral 4%



2020 RESULT 51.07% Margin : 3.55% **Conclusion:** The incumbent is neither safe nor at risk as she's marginally favored to retain her seat. In a constituency where respondents were 78% NDC, her problems is clearly self-inflicted. If she can address her internal dissatisfaction, she will retain the seat as JM leads sufficiently in the constituency. She is hanging on a thread with a swing of 2%, she needs her party behind her to survive.

NDC OKAIKWEI NORTH Constituency

THERESA LARDI AWUNI

Greater Accra Region



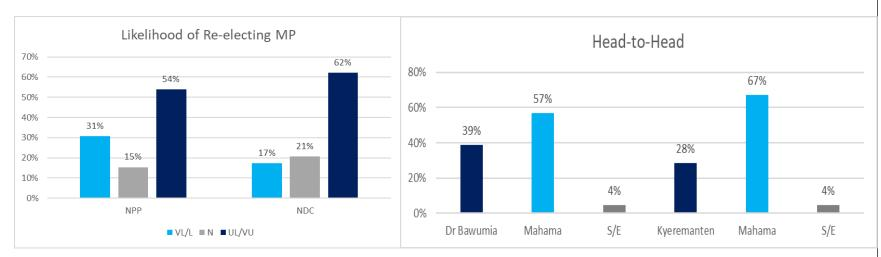


Jaman South

ANALYSIS AND COMMENTARY



2020 RESULT 51.65% Margin : 4.03% Right Direction: 63%. Wrong Direction 37%. No opinion 0%
 Presidential Approval: Approve-23%, Disapprove-75%, No opinion-2%
 Party Affiliation: NPP,39%. NDC, 43%. FV, 13%, Other, 0%.
 Very Likely/Likely 27%. Very unlikely/unlikely 55%. Neutral 18%

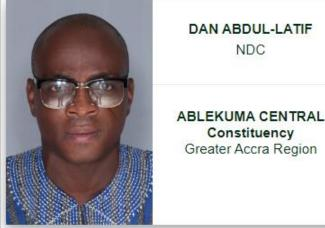


Conclusion: The incumbent is facing serious challenge which could cost him the primaries as over 60% of NDC affiliates are unlikely to vote for him. If he wins the primaries, his re-election bid could hang in the balance and the race will be too close to call.



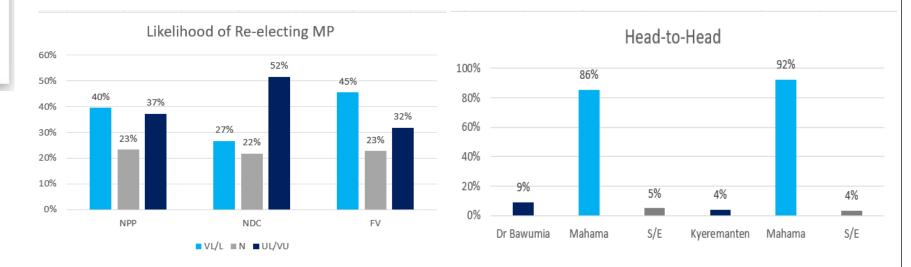
Ablekuma Central

ANALYSIS AND COMMENTARY



DAN ABDUL-LATIF NDC

Right Direction: 9%. Wrong Direction 78%. No opinion 13% Presidential Approval: Approve-14%, Disapprove-79%, No opinion-7% □ Party Affiliation: NPP, 31%. NDC, 43%. FV, 16%, Others, 10% □ VL/L 31%. VU/U- 45%. N- 24%



Conclusion: The MP is in trouble as voters who intend not to vote for him outnumber those intending to vote for him. However, significant proportion of voters are neutral, and his presidential candidate is in significant lead. His troubles are from his party members on 52% of NDC supporters unlikely to vote for him. If he reconcile with his party and wins the primaries, he could ride on the back on John Mahama to cross the finish line



2020 RESULT 49.7% Margin : 0.22%

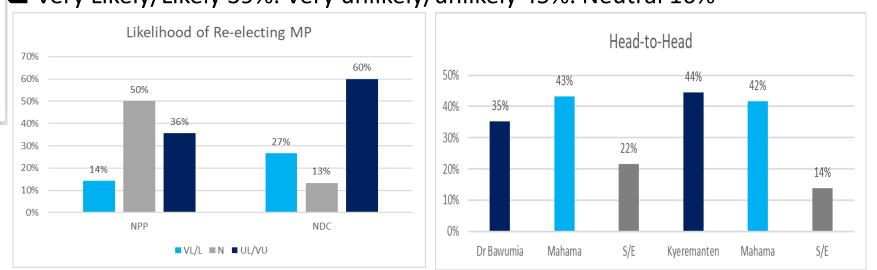


Wassa East

ANALYSIS AND COMMENTARY



Right Direction: 8%. Wrong Direction 83%. No opinion 10% Presidential Approval: Approve-24%, Disapprove-71%, No opinion-5% Party Affiliation: NPP,37%. NDC, 39%. FV, 13%, Other,11%. Very Likely/Likely 39%. Very unlikely/unlikely 45%. Neutral 16%



Conclusion: The incumbent is in for another dog fight is he wins the primaries as his biggest problem comes from his base, making him vulnerable in the primaries and the general elections. The presidential race appears tight, the context will be too close to call



NDC

Western Region

2020 RESULT 53.43% Margin : 6.86%



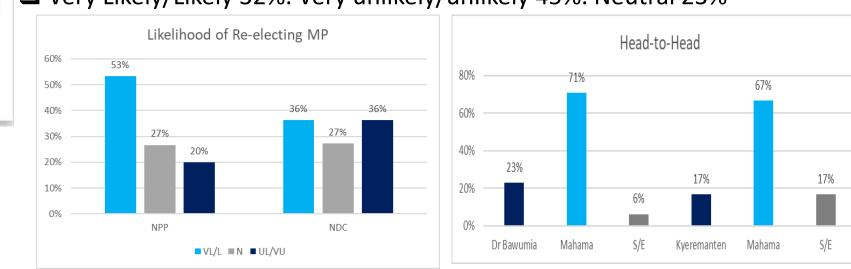
INCUMBENT MP

Evalue-Ajomoro-Gwira

ANALYSIS AND COMMENTARY



□ Right Direction: 14%. Wrong Direction 51% . No opinion 35% Presidential Approval: Approve-18%, Disapprove- 57%, No opinion-25% □ Party Affiliation: NPP,29%. NDC, 21%. FV, 31%, Other,19%. Very Likely/Likely 32%. Very unlikely/unlikely 45%. Neutral 23%



Conclusion: The incumbent is on ropes and fighting for re-election as 45% of voters are unlikely to vote for him. Though he is backed by over half of the NPP voters, his base is not fully behind his re-election as 36% are likely to vote for him whilst similar number are unlikely. If he wins the primaries and get his party behind him, he is likely to win re-election with helping hand from John Mahama if he wins the constituency

NDC


NDC

2020 RESULT 53.43% Margin : 6.86%

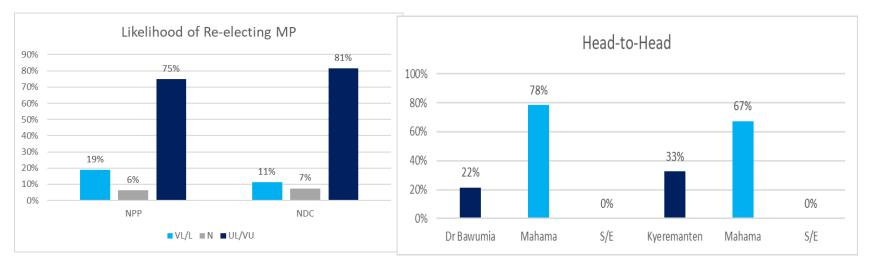


Biakoye

ANALYSIS AND COMMENTARY



2020 RESULT 63.35% Margin : 27.43% Right Direction: 19%. Wrong Direction 78%. No opinion 3%
 Presidential Approval: Approve-11%, Disapprove-88%, No opinion-1%
 Very Likely/Likely 12%. Very unlikely/unlikely 81%, Neutral 8%
 Party Affiliation: NPP,31%. NDC, 52%. Other,17%.




Conclusion: The incumbent is one of the most vulnerable opposition MPs with cross party opposition to his re-election bid if he runs again. 81% of his base are unlikely to vote for him. It is unlikely Mahama could save him unless he can reconcile with his base, otherwise, he is likely to lose the seat.

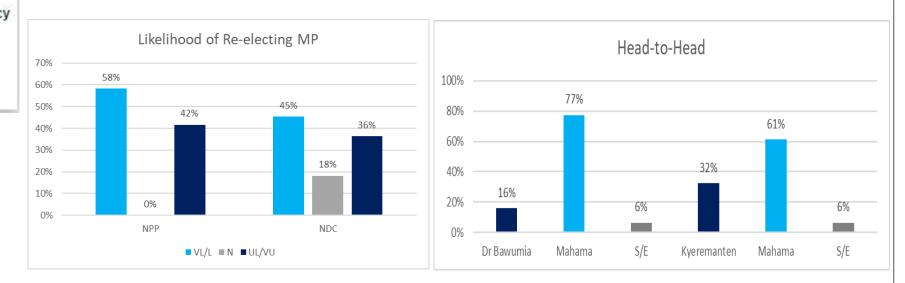


Dormaa West

ANALYSIS AND COMMENTARY



Right Direction: 71%. Wrong Direction 29% . No opinion 0% Presidential Approval: Approve-29%, Disapprove-69%, No opinion-2% □ Party Affiliation: NPP,39%. NDC, 35%. FV, 23%, Other, 3%. Very Likely/Likely 39%. Very unlikely/unlikely 52%. Neutral 10%



2020 RESULT 53.76% Margin : 7.52%

NDC

VINCENT OPPONG

ASAMOAH

NDC

Bono Region

Conclusion: The incumbent could be fighting stay in office, and more than half of the voters are unlikely to vote for him. As John Mahama is leading in the constituency. If the MP improves his standing within his base, he could sail through especially if Dr. Bawumia is the candidate.



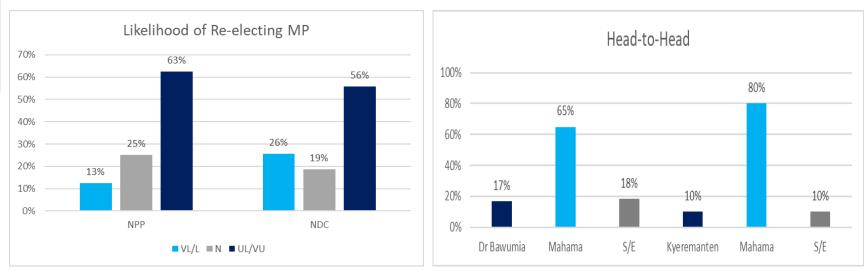
Amenfi Central

ANALYSIS AND COMMENTARY



PETER YAW KWAKYE-ACKAH NDC Right Direction: 16%. Wrong Direction 82%. No opinion 1%
 Presidential Approval: Approve-18%, Disapprove- 80%, No opinion-2%
 Party Affiliation: NPP,36%. NDC, 64%.

Very Likely/Likely 21%. Very unlikely/unlikely 59%. Neutral 21%



Conclusion: The incumbent appears to have internal and external revolt against his re-election as majority NDC and NPP supporters are unlikely to vote for him. As Mahama leads his opponent in the constituency, the incumbent's problems appear to be self-inflicted. He is vulnerable in the primaries and the general elections.

AMENFI CENTRAL Constituency Western Region



2020 RESULT 52.91% Margin : 8.46%



NDC Seats At Risk (General Elections)



Asuogyaman

ANALYSIS AND COMMENTARY

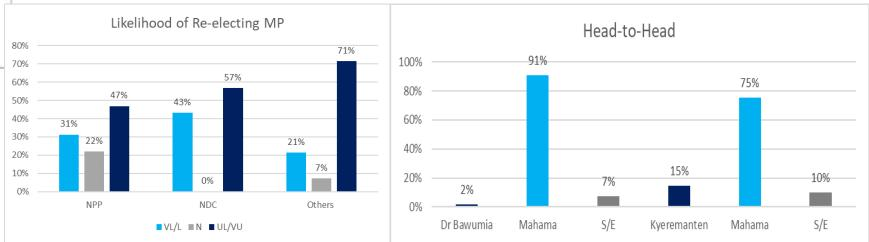


THOMAS NYARKO AMPEM NDC

ASUOGYAMAN Constituency Eastern Region



2020 RESULT 51.03% Margin : 2.6% Right Direction: 0%. Wrong Direction 100%. No opinion 0%
 Presidential Approval: Approve-7%, Disapprove-93%.
 Party Affiliation: NPP,37%. NDC, 43%. FV, 16%, Other,4%.
 Very Likely/Likely 33%. Very unlikely/unlikely 58%. Neutral 9%



Conclusion: Majority of voters across all parties are unlikely to vote for the incumbent, though John Mahama has commanding lead, it may not be enough to save the MP if he wins the primaries unless his base rally behind him. This will be another nail-biting election for this constituency.

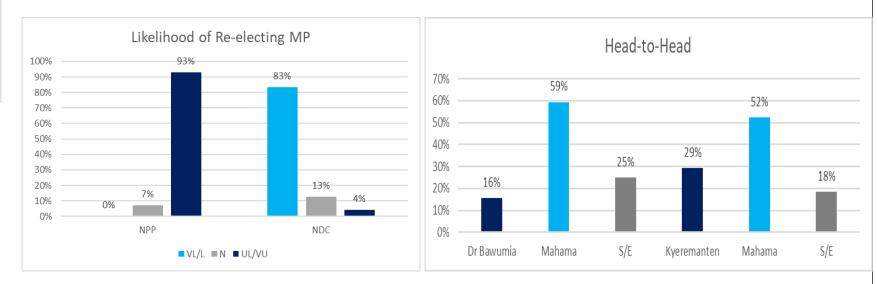


Nkwanta South

ANALYSIS AND COMMENTARY



Right Direction: 9%. Wrong Direction 84%. No opinion 8%
 Presidential Approval: Approve-14%, Disapprove- 81%, No opinion-5%
 Party Affiliation: NPP,19%. NDC, 33%. FV, 22%, Other,26%.
 Very Likely/Likely 38%. Very unlikely/unlikely 38%. Neutral 24%



Conclusion: The incumbent appears to be liked by his base and hated by the opposition and not safe as 24% of voters sit on the fence. He is likely to win if he wins primaries with help from John Mahama and he leads in the constituency.

GEOFFREY KINI

NDC

NKWANTA SOUTH Constituency Oti Region

2020 RESULT 57.70% Margin : 17.63%



Korley Klottey

INCUMBENT MP

ANALYSIS AND COMMENTARY

□ Right Direction: 29%. Wrong Direction 71% . No opinion 0%

□ Presidential Approval: Approve-37%, Disapprove- 61%, No opinion-3%

Party Affiliation: NPP, 29%. NDC, 55%. Other, 16%.

□ Very Likely/Likely 19%. Very unlikely/unlikely 47%. Neutral 34%



KORLE KLOTTEY Constituency Greater Accra Region

ZANETOR AGYEMAN-RAWLINGS

NDC



2020 RESULT 55.66% Margin : 11.59%


Likelihood of Re-electing MP 90% 78% 80% 70% 60% 44% 50% 40% 32% 30% 24% 20% 10% 0% NDC NPP ■ VL/L ■ N ■ UL/VU

Conclusion: The incumbent MP is in deep trouble as her base people are unsure about her future whilst the opposition is united in getting rid of her. Even with 34% neutral, she will be in a fight for her survival which could be more complicated if Dr. Bawumia is the candidate for the NPP. Her array of hope comes from the fact that NDC's affiliates are 55% of the voters and 44% of them are unsure. If they unite, she could survive.



Odododiodioo

ANALYSIS AND COMMENTARY



EDWIN NII LANTEY VANDERPUYE NDC

ODODODIODIOO

Constituency

Greater Accra Region

NDC

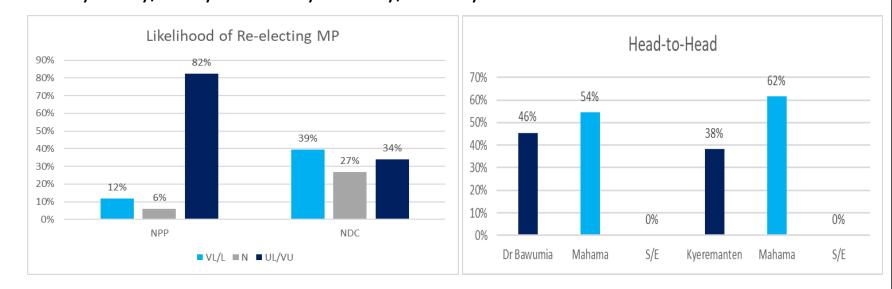
2020 RESULT

53.83%

Margin :

8.52%

Right Direction: 29%. Wrong Direction 71%. No opinion 0%
 Presidential Approval: Approve-41%, Disapprove- 57%, No opinion-2%
 Party Affiliation: NPP, 31%. NDC, 51%. Other, 18%.
 Very Likely/Likely 25%. Very unlikely/unlikely 59%. Neutral 16%



Conclusion: The incumbent MP is in real danger of losing the seat as 59% of voters are unlikely to vote for him including 34% of NDC supporters. If Bawumia is the candidate, the fight could be tougher. His hope lies in successfully uniting his base if he wins the primaries, else, he could struggle to survive.



INCUMBENT MP

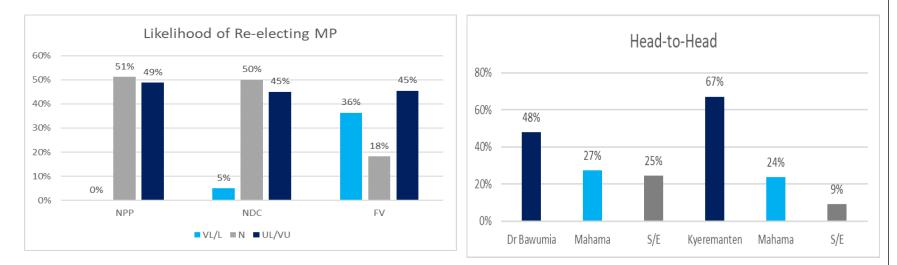
Asikum Odoben Brakwa

ANALYSIS AND COMMENTARY





2020 RESULT 52.54% Margin : 5.08% Right Direction: 16%. Wrong Direction 57%. No opinion 27%
 Presidential Approval: Approve-27%, Disapprove-67%, No opinion-6%
 Party Affiliation: NPP, 54%. NDC, 25%. FV, 0%, Other,3%.
 Very Likely/Likely 4%. Very unlikely/unlikely 44%. Neutral 52%



Conclusion: For the second conservative quarter, the incumbent is showed in the poll as struggling to survive as voters unite against him. As JM is behind in the polls in the constituency, his survival will be a miracle.

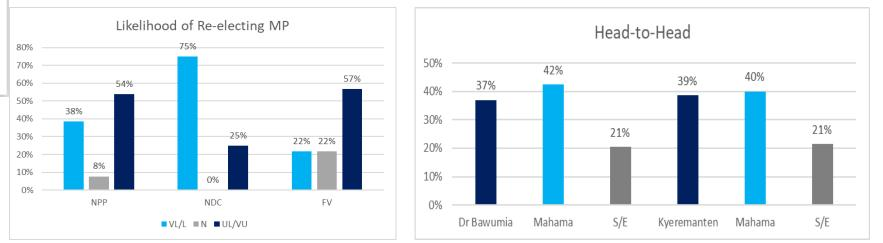


Ejura/Sekyeredumase

ANALYSIS AND COMMENTARY



Right Direction: 0%. Wrong Direction 98%. No opinion 2%
 Presidential Approval: Approve-31%, Disapprove-67%, No opinion-2%
 Party Affiliation: NPP, 20%. NDC, 18%. FV, 57%, Others, 3%.
 Very Likely/Likely 39%. Very unlikely/unlikely 46%. Neutral 15%



2020 RESULT 50.08% Margin : 8.96%

NDC

Conclusion: The incumbent MP is in serious trouble as floating voters, who represent majority in the constituency reject him. The presidential race is highly competitive and if he wins his primaries, he will find it very difficult to win the seat unless his standing among floating voters improve. This will be a must watch race in 2024.



Prestea-Huni Valley

ANALYSIS AND COMMENTARY

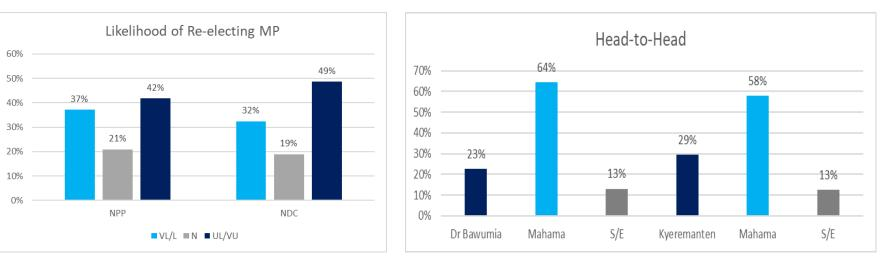


ROBERT WISDOM CUDJOE NDC

PRESTEA HUNI-VALLEY Constituency Western Region



2020 RESULT 57.79% Margin : 17.81% Right Direction: 14%. Wrong Direction 84%. No opinion 3%
 Presidential Approval: Approve-24%, Disapprove- 69%, No opinion-6%
 Party Affiliation: NPP,33%. NDC, 28%. FV, 31%, Other, 4%.
 Very Likely/Likely 24%. Very unlikely/unlikely 50%. Neutral 26%



Conclusion: The incumbent is fighting for his survival with half of voters indicating they are unlikely to vote for him. His base is not in support of his reelection. His window of opportunity comes from the neutral voters. He is vulnerable in the primaries and general election. However, if John Mahama wins the constituency, he is likely to survive.



Safe NPP Seats



Adansi Asokwa

ANALYSIS AND COMMENTARY

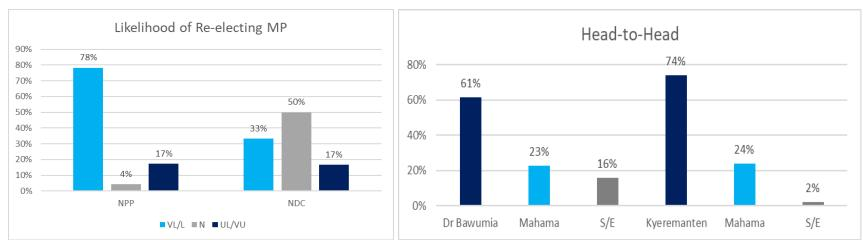


KOBINA TAHIR HAMMOND NPP

ADANSI ASOKWA Constituency Ashanti Region



Very Likely/Likely 69%. Very unlikely/unlikely 23%. Neutral 8%
 Right Direction: 28%. Wrong Direction 68%. No opinion 4%
 Presidential Approval: Approve-51%, Disapprove- 46%, No opinion-3%
 Party Affiliation: NPP, 62%. NDC, 16%. FV, 0%, Other, 22%.



2020 RESULT 59.41% Margin : 20.45%

Conclusion: The Incumbent and veteran MP is safe in the general election and primaries.



Sefwi-Akontombra

ANALYSIS AND COMMENTARY

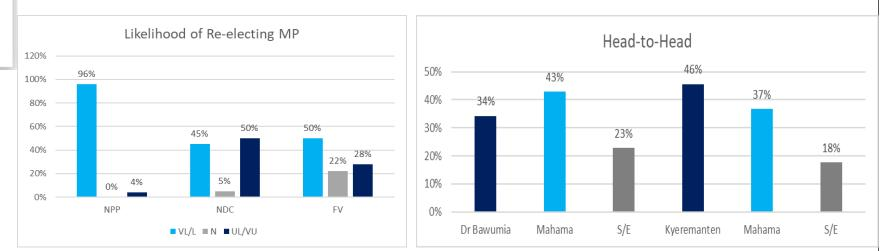


ALEX TETTEH DJORNOBUAH NPP

SEFWI AKONTOMBRA Constituency Western North Region

ET TO STATES OF AUTON

2020 RESULT 54.88% Margin : 10.45% Right Direction: 16%. Wrong Direction 75%. No opinion 8%
Presidential Approval: Approve-23%, Disapprove-69%, No opinion-8%
Party Affiliation: NPP,34%. NDC, 27%. FV, 25%, Other, 5%.
Very Likely/Likely 63%. Very unlikely/unlikely 28%. Neutral 9%



Conclusion: The MP is safe



Fffia

ANALYSIS AND COMMENTARY

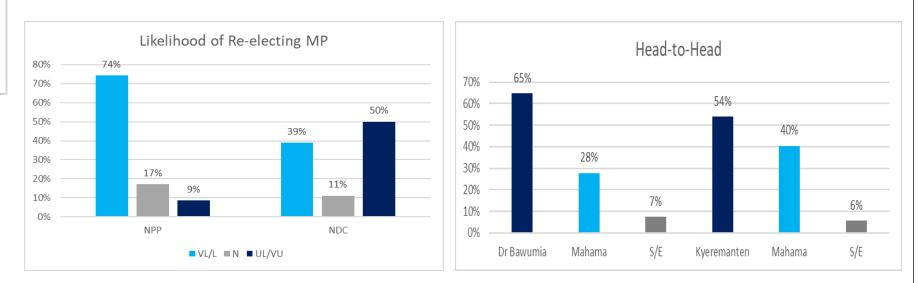




NPP

2020 RESULT 59.18% Margin : 18.36%

Right Direction: 56%. Wrong Direction 39% . No opinion 5% □ Presidential Approval: Approve-32%, Disapprove- 53%, No opinion-15% □ Party Affiliation: NPP,58%. NDC, 30%. FV, 12%. □ Very Likely/Likely 56%. Very unlikely/unlikely 31%. Neutral 13%



Conclusion: The incumbent is safe as he is backed by majority of his base and 39% of NDC voters.



INCUMBENT MP

Mion

ANALYSIS AND COMMENTARY

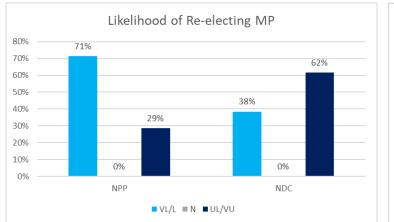


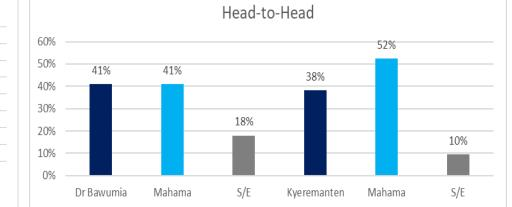


ABDUL-AZIZ AYABA MUSAH

NPP

MION Constituency Northern Region Right Direction: 13%. Wrong Direction 87%. No opinion 0%
 Presidential Approval: Approve-21%, Disapprove-78%, No opinion-2%
 Party Affiliation: NPP,51%. NDC, 32%. FV, 0%, Other, 17%.
 Very Likely/Likely 63%. Very unlikely/unlikely 35%. Neutral 2%





Conclusion: The MP is safe regardless of what runs against Mahama as NPP voters outnumber NDC

2020 RESULT 59.08% Margin : 20.27%



Abetifi

ANALYSIS AND COMMENTARY

NDC

■VL/L ■N ■UL/VU

ND



BRYAN ACHEAMPONG NPP

ABETIFI Constituency Eastern Region



Likelihood of Re-electing MP Head-to-Head 120% 100% 100% 100% 84% 80% 86% 80% 80% 60% 60% 40% 40% 14% 14% 20% 8% 12% 6% 20% 0% 0%

Presidential Approval: Approve-46%, Disapprove-49%, No opinion-6%

□ Right Direction: 10%. Wrong Direction 84% . No opinion 5%

□ Very Likely/Likely 77%. Very unlikely/unlikely 14%. Neutral 9%

□ Party Affiliation: NPP,63%. NDC, 5%. FV, 25%, Other,7%.

Others

2020 RESULT 72.42% Margin : 44.84% **Conclusion:** The MP is safe with over 86% of support from his base and 71% from other parties' voters.

0%

Dr Bawumia

Mahama

S/E

8%

S/E

Mahama

Kyeremanten



Akim Oda

ANALYSIS AND COMMENTARY

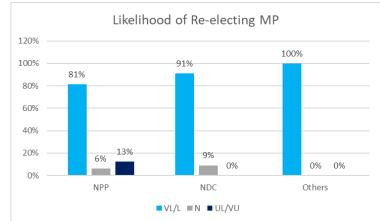


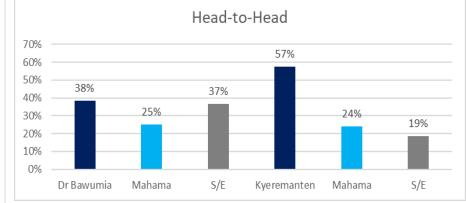
ALEXANDER AKWASI ACQUAH NPP

AKIM ODA Constituency Eastern Region



Right Direction: 4%. Wrong Direction 68%. No opinion 28%
 Presidential Approval: Approve-25%, Disapprove- 59%, No opinion-15%
 Party Affiliation: NPP,30%. NDC, 21%. FV, 2%, Other,47%.
 Very Likely/Likely 87%. Very unlikely/unlikely 7%. Neutral 6%





2020 RESULT 79.45% Margin : 59.85%

Conclusion: The MP is safe with cross-party support



Akim Swedru

ANALYSIS AND COMMENTARY

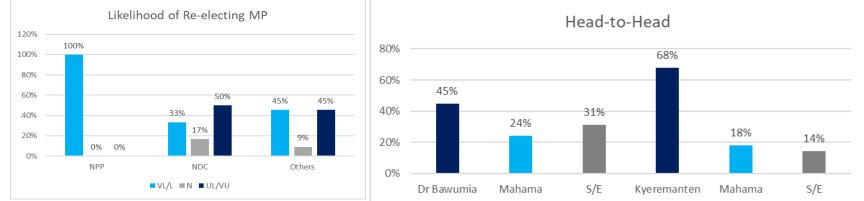




2020 RESULT 71.29% Margin : 42.58%

Right Direction: 3%. Wrong Direction 50%. No opinion 47%
 Presidential Approval: Approve-19%, Disapprove-72%, No opinion-9%
 Party Affiliation: NPP,25%. NDC, 21%. Other,54%.

□ Very Likely/Likely 79%. Very unlikely/unlikely 17%. Neutral 3%



Conclusion: The MP is safe with a solid support from his base and almost half of other voters backing his re-election bid.



Tatale Sanguli

ANALYSIS AND COMMENTARY

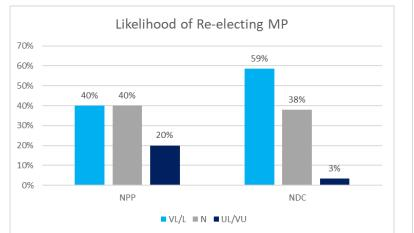


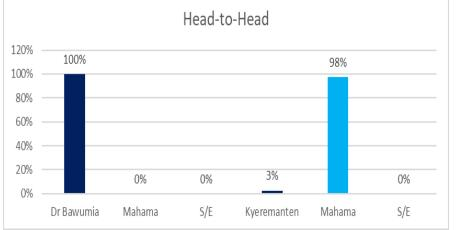
THOMAS MBOMBA NPP

TATALE/SANGULI Constituency Northern Region



Right Direction: 8%. Wrong Direction 90% . No opinion 3%
 Presidential Approval: Approve-19%, Disapprove- 78%, No opinion-3%
 Party Affiliation: NPP,13%. NDC, 73%. Others, 14%
 Very Likely/Likely 60%. Very unlikely/unlikely 5%. Neutral 35%





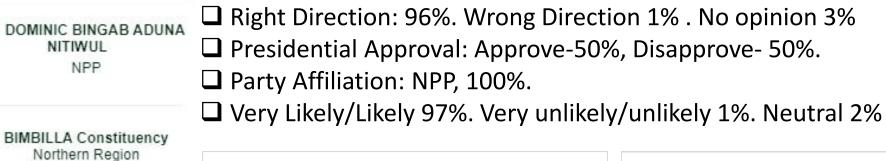
Conclusion: The MP is safe

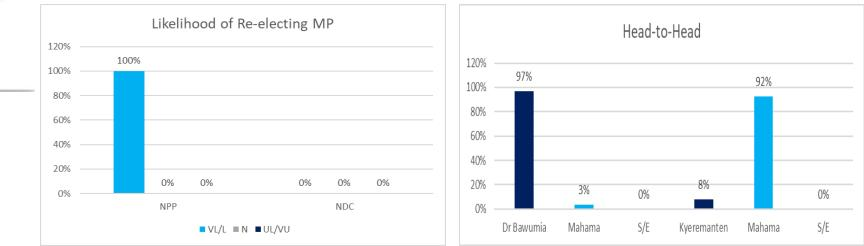
2020 RESULT 54.30% Margin : 8.60%



Bimbilla

ANALYSIS AND COMMENTARY





2020 RESULT 57.69% Margin : 17.62%


Conclusion: The incumbent and Hon. Minister of Interior is safe



INCUMBENT MP

Gushegu

ANALYSIS AND COMMENTARY

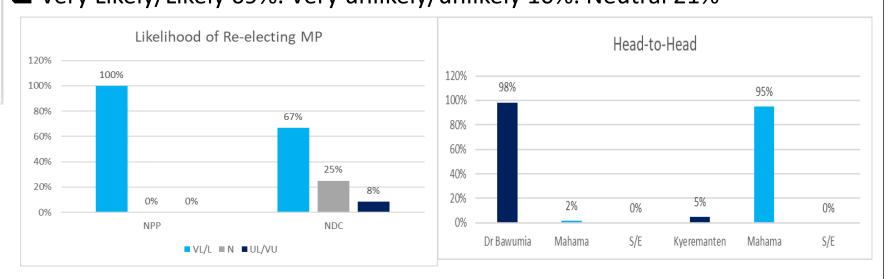


ALHASSAN TAMPULI SULEMANA NPP

GUSHEGU Constituency Northern Region



Right Direction: 16%. Wrong Direction 82%. No opinion 2%
 Presidential Approval: Approve-52%, Disapprove-46%, No opinion-1%
 Party Affiliation: NPP,8%. NDC, 79%. Others,13%
 Very Likely/Likely 69%. Very unlikely/unlikely 10%. Neutral 21%



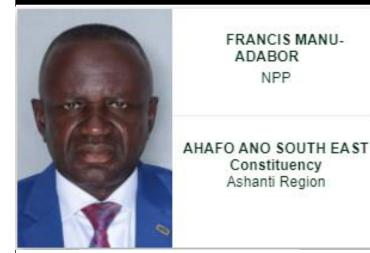
2020 RESULT 51.79% Margin : 4.0% **Conclusion:** The incumbent is currently safe with overwhelming support from the NDC voters. If this support is withdrawn especially if Alan wins the primaries, the MP could lose his seat



INCUMBENT MP

Ahafo Ano South-East

ANALYSIS AND COMMENTARY



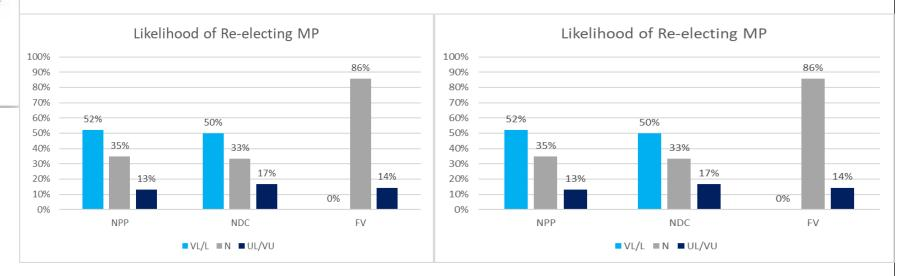


NPP

2020 RESULT 53.80% Margin : 7.60%

Conclusion: The MP though gets the support from his base and the NDC, the floating voters are sitting on the fence, dragging him below 50%. If he wins the primaries, he will win re-election.


□ Right Direction: 38%. Wrong Direction 32% . No opinion 30% □ Presidential Approval: Approve-24%, Disapprove- 64%, No opinion-12% Party Affiliation: NPP, 62%. NDC, 16%. FV, 19%, Other, 3%. Very Likely/Likely 43%. Very unlikely/unlikely 14%. Neutral 43%.





Okaikwei Central

ANALYSIS AND COMMENTARY



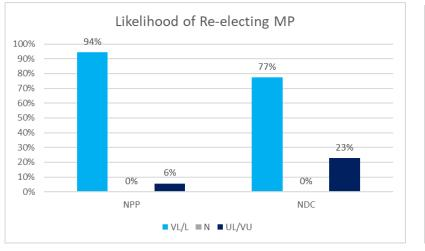
OKAIKWEI CENTRAL Constituency Greater Accra Region

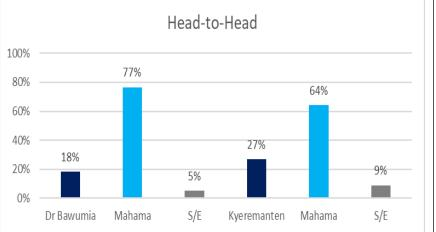
NPP



Right Direction: 6%. Wrong Direction 90%. No opinion 4% Presidential Approval: Approve-12%, Disapprove-86%, No opinion-2% Party Affiliation: NPP, 68%. NDC, 28%. Others, 4%.

Very Likely/Likely 88%. Very unlikely/unlikely 10%. Neutral 2%





2020 RESULT 59.62% Margin : 19.24%

Conclusion: The MP is safe and enjoys cross party support even as Dr. Bawumia and Alan trail John Mahama.



Subin

ANALYSIS AND COMMENTARY

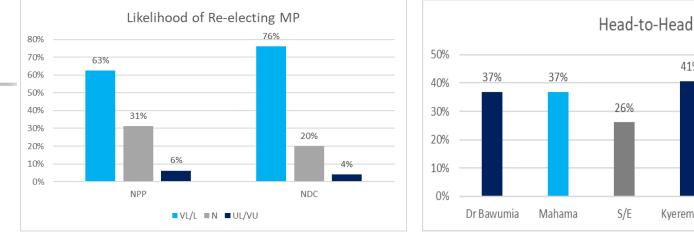


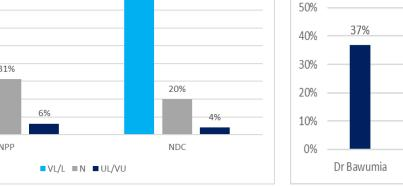
EUGENE BOAKYE ANTWI NPP

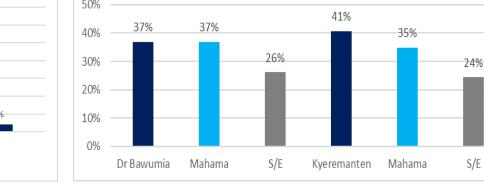
SUBIN Constituency Ashanti Region

□ Right Direction: 25%. Wrong Direction 49% . No opinion 26% Presidential Approval: Approve-21%, Disapprove- 67%, No opinion-12% **Party Affiliation: NPP, 53%. NDC, 27%. FV, 16%, Other, 4%.**

Very Likely/Likely 66%. Very unlikely/unlikely 4%. Neutral 30%







2020 RESULT 72.54%

Margin : 45.08%

Conclusion: The MP is safe for primaries and general elections as he is overwhelmingly supported by NPP and NDC voters



Nandom

Party Affiliation: NPP,9%. NDC, 47%. FV, 44%.

Right Direction: 3%. Wrong Direction 89%. No opinion 9%

□ Very Likely/Likely 79%. Very unlikely/unlikely 12%. Neutral 9%

25%

NDC

ANALYSIS AND COMMENTARY



DERY AMBRO SE NPP

40%

20%

0%

NPP

0%

■VL/L ■N ■UL/VU

NANDOM Constituency Upper West Region



Likelihood of Re-electing MP

Likelihood of Re-electing MP

Head-to-Head

Head-to-Head

Likelihood of Re-electing MP

Head-to-Head

Likelihood of Re-electing MP

Head-to-Head

Head-to-

40%

20%

Dr Bawumia

Mahama

12%

Kveremanten

Mahama

0%

S/E

0%

S/E

Presidential Approval: Approve-11%, Disapprove-74%, No opinion-15%

2020 RESULT 57.83% Margin : 15.66%

Conclusion: The incumbent and Hon Minister for Interior is safe regardless of the outcome of the presidential race which John Mahama is in commanding lead.



Lambussie Karni

ANALYSIS AND COMMENTARY

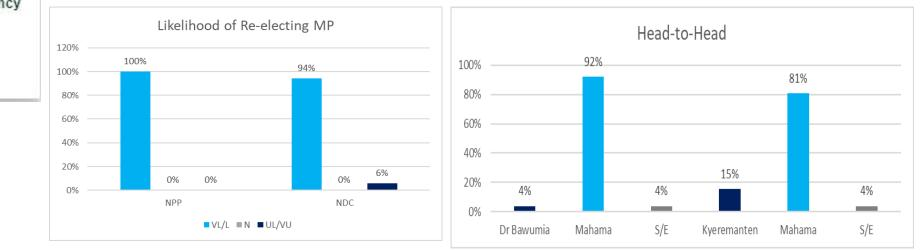




NPP

□ Right Direction: 0%. Wrong Direction 90% . No opinion 10% Presidential Approval: Approve-11%, Disapprove-76%, No opinion-13% □ Party Affiliation: NPP,7%. NDC, 59%. FV, 34%

□ Very Likely/Likely 86%. Very unlikely/unlikely 10%. Neutral 3%



2020 RESULT 45.45% Margin : 3.12%

Conclusion: The MP is safe with cross party support with over 90% from the NDC. The presidential race is unlikely to affect his chance.

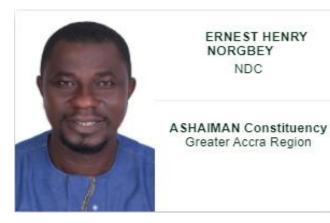


Safe NDC Seats



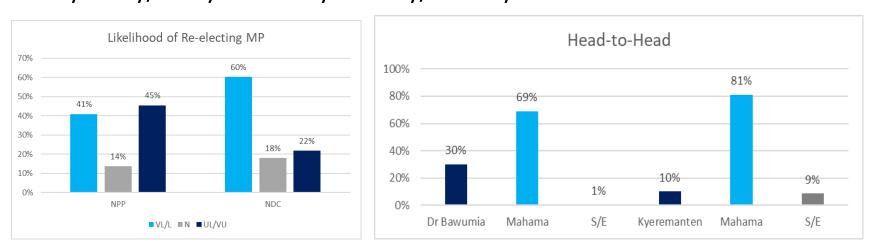
Ashaiman

ANALYSIS AND COMMENTARY





2020 RESULT 61.59% Margin : 23.18% Right Direction: 3%. Wrong Direction 80%. No opinion 17%
 Presidential Approval: Approve-7%, Disapprove-91%, No opinion-1%
 Party Affiliation: NPP, 35%. NDC, 62%. FV, 3%
 Very Likely/Likely 54%. Very unlikely/unlikely 29%. Neutral 17%



Conclusion: The incumbent MP is safe if he wins the primaries. John Mahama has now regain the top position against Alan Kyeremanten compared to April polls.



Ada

□ Party Affiliation: NPP, 6%. NDC, 4%. Other, 90%.

□ Right Direction: 0%. Wrong Direction 100% . No opinion 0%

□ Very Likely/Likely 76%. Very unlikely/unlikely 11%. Neutral 13%

Presidential Approval: Approve-10%, Disapprove-89%, No opinion-1%

ANALYSIS AND COMMENTARY

ADA Constituency Greater Accra Region

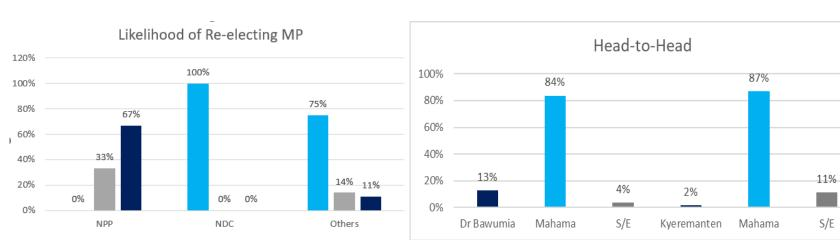
COMFORT DOYOE

CUDJOE NDC



Conclusion: The MP is safe and will retain her seat if she wins her primaries

2020 RESULT 82.14% Margin : 66.69%



■VL/L ■N ■UL/VU



Agona East

ANALYSIS AND COMMENTARY



QUEENSTAR MAAME POKUAH SAWYERR NDC

AGONA EAST Constituency

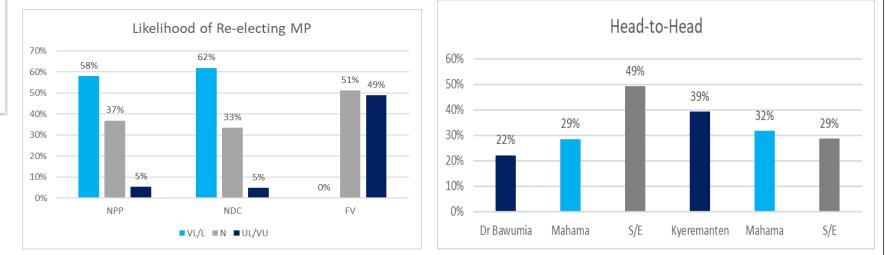
Central Region

Right Direction: 14%. Wrong Direction 86%.

□ Presidential Approval: Approve-35%, Disapprove-65%.

□ Party Affiliation: NPP, 28%. NDC, 30%. FV, 3%, Other, 39%.

□ Very Likely/Likely 49%. Very unlikely/unlikely 3%. Neutral 48%



2020 RESULT 50.56% Margin : 2.08%

NDC

Conclusion: The MP enjoys more support across all parties and running better than John Mahama in the constituency with significant proportion of voters in the neutral column, we expect her to win the seat if she wins her primaries.



Pusiga

ANALYSIS AND COMMENTARY



LAADI AYII AYAMBA NDC

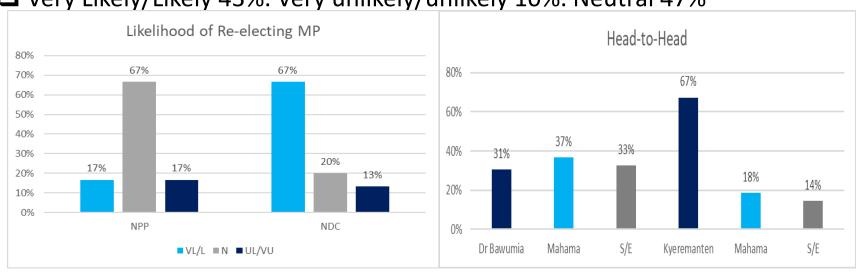
PUSIGA Constituency Upper East Region



2020 RESULT 42.31% Margin :

0.18%

Right Direction: 24%. Wrong Direction 54%. No opinion 22%
 Presidential Approval: Approve-14%, Disapprove- 74%, No opinion-12%
 Party Affiliation: NPP,37%. NDC, 31%. FV, 27%, Other, 5%.
 Very Likely/Likely 43%. Very unlikely/unlikely 10%. Neutral 47%



Conclusion: The incumbent is likely to be safe as almost half of the voters are neutral. The race for the presidential is messy for John Mahama as he almost draw levels with Bawumia and Alan leading by substantial margin in the constituency.



Cape Coast South

ANALYSIS AND COMMENTARY



GEORGE KWEKU Ricketts-Hagan NDC

Right Direction: 0%. Wrong Direction 88%. No opinion 13%
 Presidential Approval: Approve-15%, Disapprove- 84%, No opinion-1%
 Party Affiliation: NPP, 15%. NDC, 73%. Others, 12%%.

Cery Likely/Likely 77%. Very unlikely/unlikely 18%. Neutral 5%

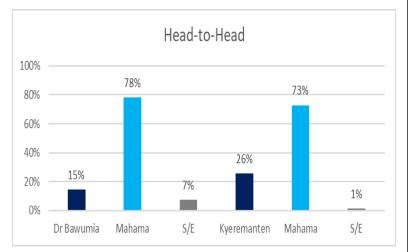
CAPE COAST SOUTH Constituency Central Region



100% 90% 90% 80% 70% 60% 60% 45% 50% 36% 40% 30% 20% 20% 18% 20% 10% 10% 0% 0% NPP NDC FV ■VL/L ■N ■UL/VU

Conclusion: The MP is safe

Likelihood of Re-electing MP



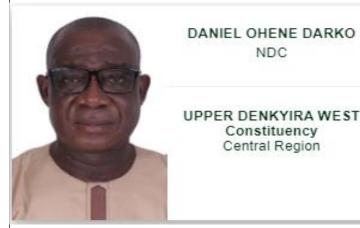
2020 RESULT 51.72% Margin :

3.44%



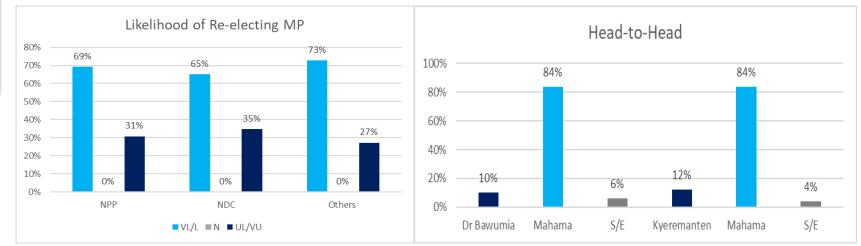
Upper Denkyira West

ANALYSIS AND COMMENTARY



Right Direction: 2%. Wrong Direction 96%. No opinion 2% Presidential Approval: Approve-12%, Disapprove-85%, No opinion-3% Party Affiliation: NPP,27%. NDC, 48%. FV, 23%, Other,0%.

Very Likely/Likely 69%. Very unlikely/unlikely 31%. Neutral 0%



Conclusion: The incumbent appeared to have made a remarkable turnaround and now looks safe in the constituency as he enjoys cross party support with 69% of voters likely to vote for him. With John Mahama leading in the constituency by huge margin, he is likely to win the seat



NDC

Constituency Central Region

2020 RESULT 50.72% Margin : 1.44%



Anlo

ANALYSIS AND COMMENTARY



RICHARD KWAMI SEFE NDC

ANLO Constituency Volta Region

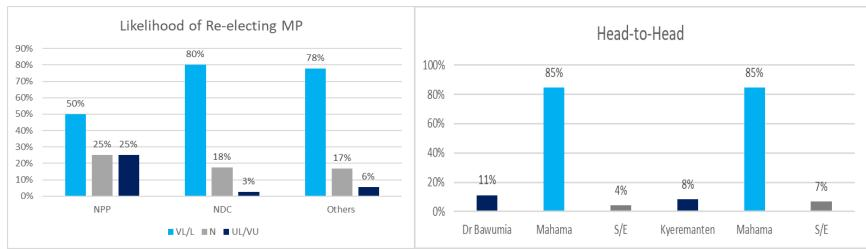


2020 RESULT 86.97% Margin : 73.94% Right Direction: 1%. Wrong Direction 99%.

❑ Presidential Approval: Approve-8%, Disapprove-92%.

Party Affiliation: NPP,11%. NDC, 54%. Other, 35%.

Very Likely/Likely 76%. Very unlikely/unlikely 7%. Neutral 17%



Conclusion: The incumbent is safe. He enjoys cross party support in a constituency the opposition has never won.

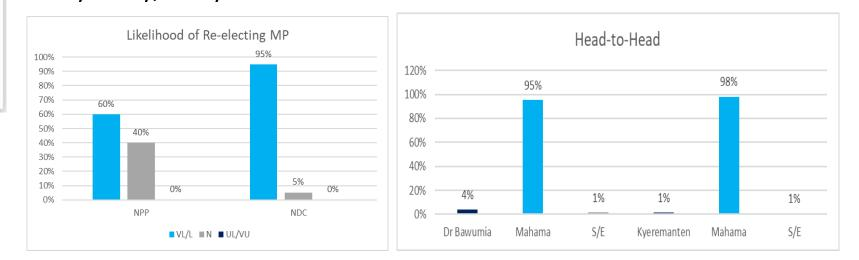


Ketu South

ANALYSIS AND COMMENTARY



□ Right Direction: 1%. Wrong Direction 99% . No opinion 0% Presidential Approval: Approve-4%, Disapprove-96%, No opinion-1% □ Party Affiliation: NPP,3%. NDC, 95%. FV, 0%, Other,2% □ Very Likely/Likely 93%. Neutral 7%



Conclusion: The incumbent is safe



NDC

Volta Region

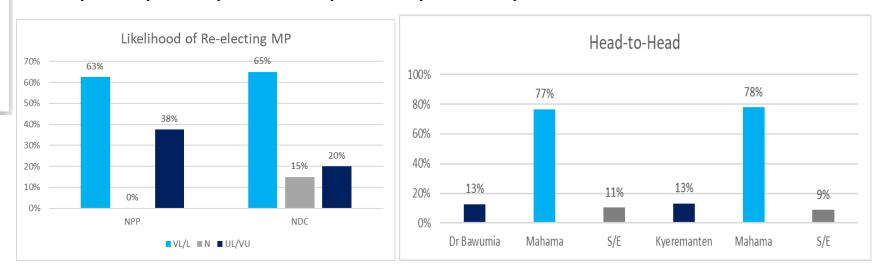


Kpando

ANALYSIS AND COMMENTARY



Right Direction: 8%. Wrong Direction 84%. No opinion 8%
 Presidential Approval: Approve-16%, Disapprove- 84%.
 Party Affiliation: NPP,25%. NDC, 63%. FV, 3%, Other,9%.
 Very Likely/Likely 61%. Very unlikely/unlikely 26%. Neutral 13%



NDC 2020 RESULT 49.46% Margin :

19.52%

SOWAH ADJOA DELLA

NDC

KPANDO Constituency Volta Region

Conclusion: The incumbent is safe with cross party support



Bodi

ANALYSIS AND COMMENTARY

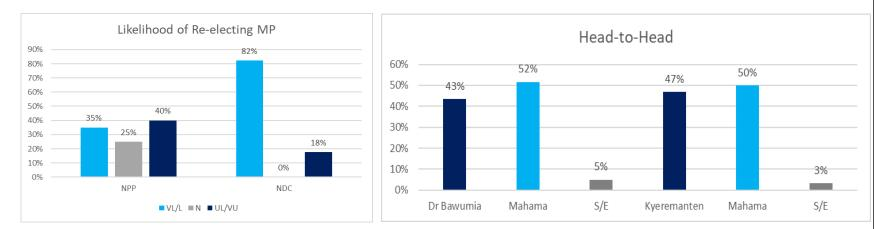


SAMPSON AHI NDC

BODI Constituency Western North Region



2020 RESULT 48.01% **Margin : 8.98%** Right Direction: 27%. Wrong Direction 67%. No opinion 7%
 Presidential Approval: Approve-25%, Disapprove- 69%, No opinion-6%
 Party Affiliation: NPP,30%. NDC, 26%. FV, 21%, Other, 23%.
 Very Likely/Likely 53%. Very unlikely/unlikely 30%. Neutral 17%



Conclusion: The incumbent MP is likely to be safe with a strong backing from his base and decent support from the NPP.



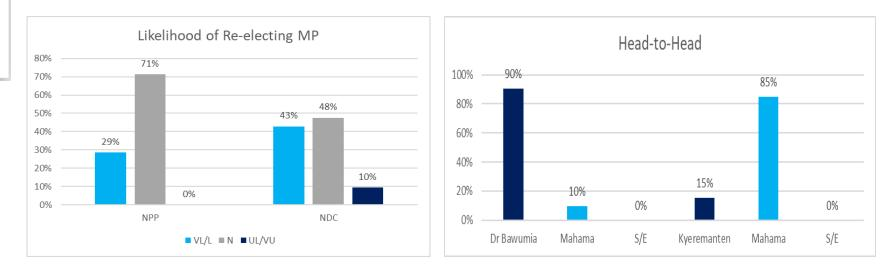
Kumbungu

ANALYSIS AND COMMENTARY



□ Right Direction: 2%. Wrong Direction 96% . No opinion 2% Presidential Approval: Approve-23%, Disapprove-68%, No opinion-9% □ Party Affiliation: NPP,14%. NDC, 82%. Other, 4%.

Very Likely/Likely 42%. Very unlikely/unlikely 8%. Neutral 50%



2020 RESULT 54.60% Margin : 13.83%

NDC

HAMZA ADAM


NDC

Conclusion: The MP is not safe yet but could win re-election as significant voters are neutral. However, depending on who John Mahama faces, the race could be very tight.

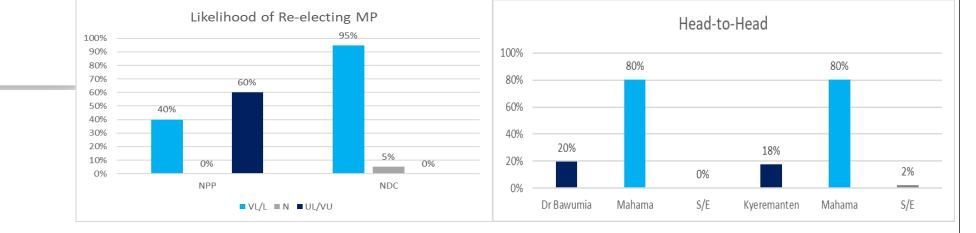


Bunkpurugu

ANALYSIS AND COMMENTARY



□ Right Direction: 25%. Wrong Direction 75% . No opinion 4% Presidential Approval: Approve-18%, Disapprove- 79%, No opinion-3% □ Party Affiliation: NPP,20%. NDC, 39%. FV, 0%, Other, 41%. Very Likely/Likely 84%. Very unlikely/unlikely 14%. Neutral 2%



NDC

ABED-NEGO BANDIM

NDC

North East Region

Conclusion: The MP is safe

2020 RESULT 51.36% Margin : 3.80%

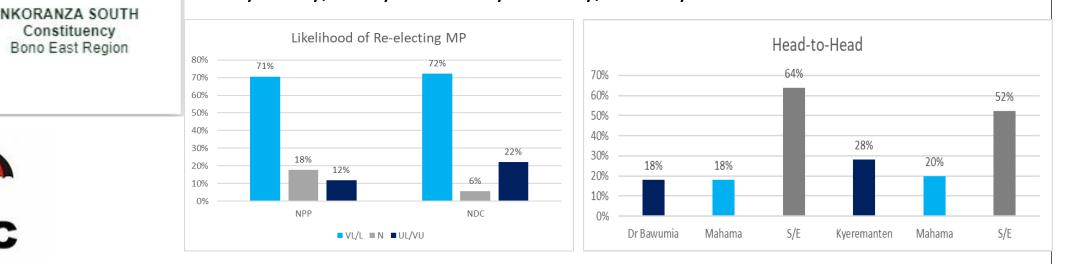


Nkoranza South

ANALYSIS AND COMMENTARY



Right Direction: 10%. Wrong Direction 89%. No opinion 1%
 Presidential Approval: Approve-14%, Disapprove- 84%, No opinion-2%
 Party Affiliation: NPP,24%. NDC, 25%. FV, 37%, Other, 14%.
 Very Likely/Likely 76%. Very unlikely/unlikely 13%. Neutral 11%



2020 RESULT 56.83% Margin : 13.89%

NDC

EMMANUEL KWADWO AGYEKUM

NDC

Conclusion: The incumbent is safe but the presidential race is in complete turmoil and voters reject the main candidates.



Sene West

ANALYSIS AND COMMENTARY

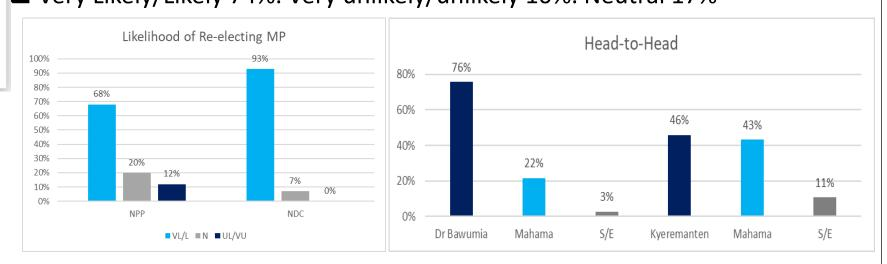


Kwame Twumasi Ampofo NDC

SENE WEST Constituency Bono East Region



2020 RESULT 49.67% Margin : 0.06% Right Direction: 65%. Wrong Direction 33%. No opinion 2%
 Presidential Approval: Approve-36%, Disapprove- 55%, No opinion-9%
 Party Affiliation: NPP,60%. NDC, 33%. FV, 2%, Other, 2%.
 Very Likely/Likely 74%. Very unlikely/unlikely 10%. Neutral 17%



Conclusion: The incumbent appears to have reversed his standing in the polls with 74% support, making him safe even as Bawumia leads Mahama in the constituency. With the one of the slimmest margin in the 2020 election.



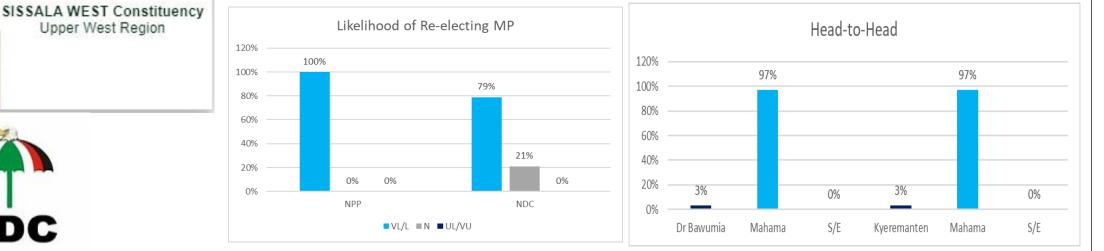
Sissala West

ANALYSIS AND COMMENTARY



□ Right Direction: 5%. Wrong Direction 92% . No opinion 3% Presidential Approval: Approve-10%, Disapprove-83%, No opinion-7% □ Party Affiliation: NPP,3%. NDC, 53%. FV, 44%.

□ Very Likely/Likely 83%. Very unlikely/unlikely 0%. Neutral 17%



Conclusion: The MP is safe

2020 RESULT 55.58% Margin : 11.71%

NDC

MOHAMMED ADAMS

SUKPARU NDC

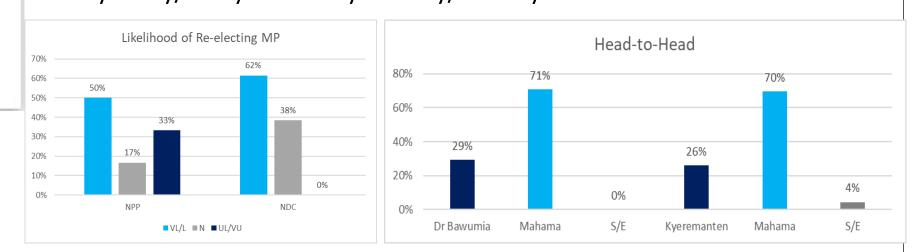


Bolgatanga East

ANALYSIS AND COMMENTARY



Right Direction: 8%. Wrong Direction 83%. No opinion 8%
 Presidential Approval: Approve-19%, Disapprove-74%, No opinion-6%
 Party Affiliation: NPP,25%. NDC, 54%. FV, 13%, Other, 8%.
 Very Likely/Likely 54%. Very unlikely/unlikely 13%. Neutral 33%



Conclusion: The MP is safe

67.23% Margin : 34.46%

2020 RESULT

NDC

DOMINIC AKURITINGA AYINE

NDC

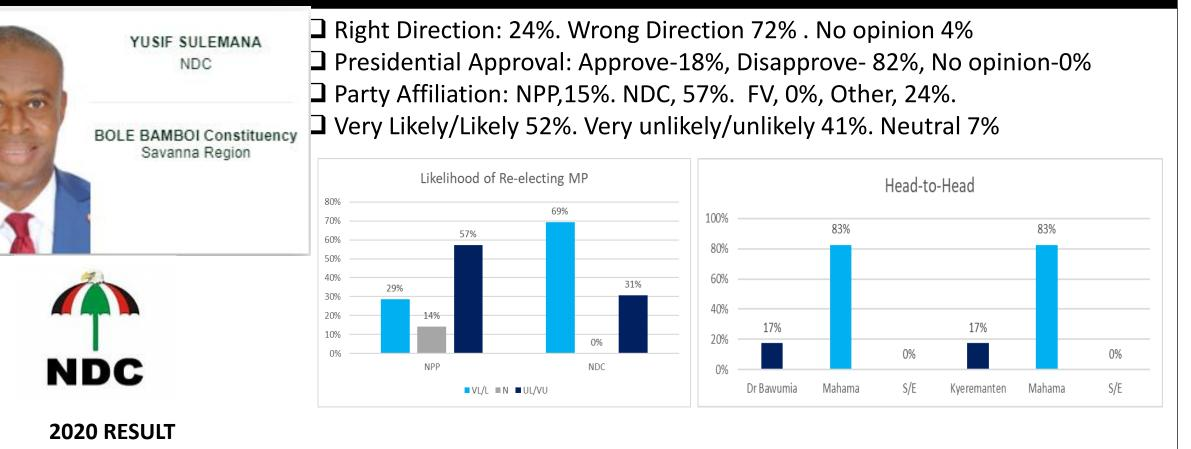
BOLGATANGA EAST Constituency

Upper East Region



Bole-Bamboi

ANALYSIS AND COMMENTARY



Conclusion: The MP is safe

67.68% Margin : 35.36%



For further information please contact: Mr. Mussa K. Dankwah, Executive Director, Global InfoAnalytics Ltd Mob: 0541 222 634/0265 441 450

For a copy of a particular constituency full polling report, please contact 057911 2438